2

3

4

5

# Improving the ensemble transform Kalman filter using a

# second-order Taylor approximation of the nonlinear

# observation operator

6

- Guocan Wu<sup>1</sup>, Xue Yi<sup>1</sup>, Liqun Wang<sup>2</sup>, Xiao Liang<sup>3</sup>,
- Shupeng Zhang<sup>1</sup>, Xuanze Zhang<sup>1</sup>, Xiaogu Zheng<sup>1\*</sup>
- <sup>1</sup> State Key Laboratory of Remote Sensing Science, College of Global Change and
- 10 Earth System Science, Beijing Normal University, Beijing, China
- <sup>2</sup>Department of Statistics, University of Manitoba, Winnipeg, Canada
- <sup>3</sup>National Meteorological Information Center, China Meteorological Administration,
- 13 Beijing, China

14

\*Correspondence to: Xiaogu Zheng

E-mail: x.zheng@bnu.edu.cn

### Abstract

1

2

3

4

5

6

7

8

9

10

11

12

13

14

15

16

17

18

19

20

21

22

The Ensemble Transform Kalman Filter (ETKF) assimilation scheme has recently seen rapid development and wide application. As a specific implementation of the Ensemble Kalman Filter (EnKF), the ETKF is computationally more efficient than the conventional EnKF. However, the current implementation of the ETKF still has some limitations when the observation operator is strongly nonlinear. One problem in the minimization of a nonlinear objective function similar to 4D-Var is that the nonlinear operator and its tangent-linear operator have to be iteratively calculated if the Hessian is not preconditioned or the Hessian has to be calculated several times. This may be computationally expensive. Another problem is that it uses the tangent-linear approximation of the observation operator to estimate the multiplicative inflation factor of the forecast errors, which may not be sufficiently accurate. This study attempts to solve these problems. First, we apply the second-order Taylor approximation to the nonlinear observation operator in which the operator, its tangent-linear operator and Hessian are calculated only once. The related computational cost is also discussed. Second, we propose a scheme to estimate the inflation factor when the observation operator is strongly nonlinear. Experimentation with the Lorenz-96 model shows that using the second-order Taylor approximation of the nonlinear observation operator leads to a reduction of the analysis error compared with the traditional linear approximation method. Furthermore, the proposed inflation scheme leads to a reduction of the analysis error compared with the procedure using the traditional inflation scheme.

2

# **Key words**

- 3 Ensemble Transform Kalman Filter; Forecast Error Inflation; Nonlinear Observation
- 4 Operator; Second-order Least Squares Estimation; Taylor Approximation

5

### 1. Introduction

2

3

4

5

6

7

8

9

10

11

12

13

14

15

16

17

18

19

20

21

22

1

The spatial and temporal distribution of observations is continuously changing with the improvement of numerical models and observation techniques. Sounding data, remote sensing observations, satellite radiance data and other indirect information bring both opportunities and challenges in data assimilation. How to assimilate these indirect observations is an important research topic in data assimilation (Reichle, 2008). The observation operators for indirect observations are often nonlinear. For example, radiative transfer codes (e.g., RTTOV, CRTM, Saunders et al., 1999; Han et al., 2006) can be treated as observation operators by mapping air temperature and moisture to the microwave radio brightness temperature (McNally, 2009). Because the relationship of these observations with modelled variables may be strongly nonlinear (Liou, 2002) and the observation errors may be spatially correlated (Miyoshi et al., 2013), data assimilation schemes have to be appropriately designed to address such indirect observations. Most data assimilation methods are fundamentally based on linear theory but have different responses to departures from linearity (Lawson and Hansen, 2004). Conceptually, variational data assimilation schemes (VAR, e.g., Parrish and Derber, 1992; Courtier et al., 1994; Lorenc, 2003) can assimilate data with nonlinear observation operators and spatially correlated observation errors. However, a drawback of VAR is that it has to calculate the adjoint of a dynamical model, which is not an easy task in practice. Moreover, VAR does not give a direct estimate of the background error

- 1 covariance matrix, which is crucial for the performance of any data assimilation scheme.
- 2 In general ensemble data assimilation, Maximum Likelihood Ensemble Filter (MLEF)
- 3 minimizes a cost function that depends on a general nonlinear observation operator to
- 4 estimate the state vector, which is equivalent to maximize the likelihood of the posterior
- 5 probability distribution (Zupanski, 2005). Particle filter uses a set of weighted random
- 6 samples (particles) to approximate the posterior probability distribution that may
- 7 depend on a nonlinear observation operator (Leeuwen, 2009).
- 8 The Ensemble Kalman Filter (EnKF) scheme has a strategy to optimize forecast
- 9 error statistics without using the adjoint of the dynamical model (e.g., Evensen, 1994a,
- 10 1994b; Burgers et al., 1998; Anderson and Anderson, 1999; Wang and Bishop, 2003;
- Wu et al., 2013). It is also conceptually applicable to data assimilation with nonlinear
- observation operators. However, it has been demonstrated that when the observation
- operator is strongly nonlinear, using the linear approximation of the observation
- 14 operator to derive the error covariance evolution equation can result in an
- oversimplified closure and dubious performance of the EnKF (e.g., Miller et al., 1994;
- 16 Evensen, 1997; Yang et al., 2012).
- 17 The Ensemble Transform Kalman Filter (ETKF) was first introduced in
- atmospheric assimilation by Bishop and Toth (1999) and Bishop et al. (2001). Wang
- and Bishop (2003) transformed the forecast perturbations into analysis perturbations by
- 20 multiplying a transformation matrix. They also proposed an efficient way to construct
- 21 the transform matrix through eigenvector decomposition of a matrix of the ensemble
- size. Hunt et al. (2007) extended the ETKF method to deal with a general nonlinear

1 observation operator using the cost function. In addition to the reduction of

computational cost compared with EnKF, another advantage of the ETKF proposed by

3 Hunt et al. (2007) is that it can assimilate observations with strongly nonlinear

observation operators (Chen et al., 2009) and with spatially correlated observation

errors (Stewart et al., 2013).

However, there are still problems associated with the ETKF when the observation operator is strongly nonlinear. First, the current ETKF is based on the minimization of a cost function similar to that in VAR for nonlinear observation operators (Hunt et al. 2007). First, the direct calculation for the minima requires iterative evaluation of the nonlinear operators and their tangent-linear operators. Using linear approximation of the nonlinear observation operators (e.g. Hunt et al. 2007) can effectively reduce the computational burden, but at the cost of increasing analysis error. Second, tangent-linear approximation of the observation operator is used for the forecast error inflation in the ETKF (e.g., Li et al., 2009). If the observation operators are strongly nonlinear, the inflation factors and hence the forecast error covariance matrices may be estimated erroneously, leading to an eventual increase in the analysis error.

In this study, we propose two alternative approaches to improving assimilation quality when the observation operator is strongly nonlinear. First, in an effort to reduce computational cost without significantly reducing estimation quality, we use the second-order Taylor expansion of the observation operator to estimate both the inflation factors and the analysis states. Second, for the case where the inflation factor is constant in space, we propose a new forecast error inflation method for general

1 nonlinear observation operators without using tangent-linear approximation. It is

2 worthwhile to point out that the proposed methodology implicitly assumes the use of

incremental minimization with outer and inner loops. There may be other efficient

methods available in mathematical optimization and control theory.

3

4

6

7

8

9

10

11

12

13

14

15

16

17

18

19

20

21

22

5 The potential use of the second-order information has been noted by some authors.

For example, Hunt et al. (2007) noted that the second-order derivatives of the objective

function might be used to estimate the covariance of analysis weight, which is an

important step in ETKF with a nonlinear observation operator. Moreover, Le Dimet et

al. (2002) and Daescu and Navon (2007) noted that the second-order information in

nonlinear variational data assimilation is important to the issue of solution uniqueness.

In the conventional ETKF scheme, linear approximation of nonlinear observation operators is used for the purpose of reducing the computational cost compared with conventional methods of searching the minima of nonlinear cost functions (Hunt et al., 2007). This study also aims to investigate the changes of analysis errors when a nonlinear observation operator is substituted by its first-order and second-order Taylor approximations. However we focus on the formulation of the forecast error inflation method in the case of a nonlinear observation operator and on the improved accuracy with second-order versus first-order approximation or linear approximation. Further studies on the performance of the proposed schemes in practical data assimilations are

The rest of the paper is organized as follows. Our modified ETKF schemes are described in Sect. 2. The assimilation results on a Lorenz-96 model with a nonlinear

needed and should be performed in the future.

- observation system are presented in Sect. 3. The discussions are given in Sect. 4, and
- 2 conclusions are in Sect. 5.

# 2. Methodology

5

4

#### 2.1. ETKF with forecast error inflation

7

- 8 Hunt et al. (2007) gave a comprehensive description of the ETKF with a nonlinear
- 9 observation operator without procedures for forecast error inflation. In this section, we
- propose an inflation scheme for general nonlinear observation operators.
- Using the notations of Ide et al. (1997), a nonlinear discrete-time forecast and
- observation system can be written as

13 
$$\mathbf{x}_{i}^{t} = M_{i-1}(\mathbf{x}_{i-1}^{a}) + \mathbf{\eta}_{i},$$
 (1)

14 
$$\mathbf{y}_{i}^{o} = H_{i}(\mathbf{x}_{i}^{t}) + \boldsymbol{\varepsilon}_{i}, \tag{2}$$

- where *i* is the time step index;  $\mathbf{X}_{i}^{t} = \left\{ \mathbf{X}_{1,i}^{t}, \mathbf{X}_{2,i}^{t}, \dots, \mathbf{X}_{n,i}^{t} \right\}^{T}$  is the *n*-dimensional true state
- vector;  $\mathbf{x}_{i-1}^{a} = \left\{ \mathbf{x}_{1,i-1}^{a}, \mathbf{x}_{2,i-1}^{a}, ..., \mathbf{x}_{n,i-1}^{a} \right\}^{T}$  is the *n*-dimensional analysis state vector which is
- an estimate of  $\mathbf{x}_{i-1}^{t}$ ;  $M_{i}$  is the nonlinear forecast operator;  $\mathbf{y}_{i}^{o} = \left\{ \mathbf{y}_{1,i}^{o}, \mathbf{y}_{2,i}^{o}, ..., \mathbf{y}_{p_{i},i}^{o} \right\}^{T}$  is
- 18 the  $p_i$  -dimensional observation vector;  $H_i = \left\{h_{1,i}, h_{2,i} \cdots, h_{p_i,i}\right\}^{\mathrm{T}}$  is the nonlinear
- observation operator, where  $h_{k,i}$  is a *n*-dimensional multivariate function; and  $\eta_i$  and
- 20  $\mathbf{\epsilon}_i$  are the forecast and observation error vectors which are assumed to be statistically
- 21 independent of each other, time-uncorrelated, and to have mean zero and covariance
- matrices  $P_i$  and  $R_i$ , respectively. The detailed procedure of the ETKF with a

- 1 nonlinear observation operator (Hunt et al. 2007) with the proposed inflation scheme is
- 2 as follows.
- Step 1. Calculate the j-th perturbed forecast state at time i as

4 
$$\mathbf{x}_{i,j}^{f} = M_{i-1}(\mathbf{x}_{i-1,j}^{a}),$$
 (3)

- 5 where  $\mathbf{x}_{i-1,j}^{a}$  is the j-th perturbed analysis state at time i-1. Then, the mean forecast
- 6 state is defined as

$$\mathbf{x}_{i}^{\mathrm{f}} = \frac{1}{m} \sum_{j=1}^{m} \mathbf{x}_{i,j}^{\mathrm{f}}, \qquad (4)$$

- 8 where m is the total number of ensemble members.
- 9 Step 2. Assume the forecast errors to be in the form  $\sqrt{\lambda_i} \left( \mathbf{x}_{i,j}^{\mathrm{f}} \mathbf{x}_i^{\mathrm{f}} \right)$ ,
- 10  $(j=1,2,\dots,m)$ , where the inflation factor  $\lambda_i$  can be estimated by minimizing the
- 11 objective function

12 
$$L_{i}(\lambda) = \operatorname{Tr}\left[\left(\mathbf{d}_{i}\mathbf{d}_{i}^{\mathrm{T}} - \mathbf{C}_{i}(\lambda) - \mathbf{I}\right)\left(\mathbf{d}_{i}\mathbf{d}_{i}^{\mathrm{T}} - \mathbf{C}_{i}(\lambda) - \mathbf{I}\right)^{\mathrm{T}}\right].$$
 (5)

13 Here, **I** is the  $p_i \times p_i$  identity matrix,

$$\mathbf{d}_{i} = \mathbf{R}_{i}^{-1/2} \left( \mathbf{y}_{i}^{o} - H_{i}(\mathbf{x}_{i}^{f}) \right)$$
 (6)

- is the innovation vector normalized by the square root of the observation error
- 16 covariance matrix (Wang and Bishop, 2003), and

$$\mathbf{C}_{i}(\lambda) \equiv \frac{1}{m-1} \sum_{i=1}^{m} \left[ \mathbf{R}_{i}^{-1/2} \left( H_{i}(\mathbf{x}_{i}^{f} + \sqrt{\lambda} \left( \mathbf{x}_{i,j}^{f} - \mathbf{x}_{i}^{f} \right) \right) - H_{i}(\mathbf{x}_{i}^{f}) \right) \left( H_{i}(\mathbf{x}_{i}^{f} + \sqrt{\lambda} \left( \mathbf{x}_{i,j}^{f} - \mathbf{x}_{i}^{f} \right) \right) - H_{i}(\mathbf{x}_{i}^{f}) \right)^{\mathsf{T}} \mathbf{R}_{i}^{-1/2} \right]. \tag{7}$$

- 18 (See Appendix A for details).
- 19 Step 3. Calculate the analysis state as

$$\mathbf{x}_{i}^{a} = \mathbf{x}_{i}^{f} + \sqrt{\hat{\lambda}_{i}} \mathbf{X}_{i}^{f} \mathbf{w}_{i}^{a}$$
 (8)

21 where

22 
$$\mathbf{X}_{i}^{f} = \left(\mathbf{x}_{i,1}^{f} - \mathbf{x}_{i}^{f}, \mathbf{x}_{i,2}^{f} - \mathbf{x}_{i}^{f}, ..., \mathbf{x}_{i,m}^{f} - \mathbf{x}_{i}^{f}\right)$$
 (9)

and  $\mathbf{w}_i^a$  is estimated by minimizing the objective function

$$2 \qquad J_{i}(\mathbf{w}) = \frac{1}{2}(m-1)\mathbf{w}^{\mathrm{T}}\mathbf{w} + \frac{1}{2}\left[\mathbf{y}_{i}^{\mathrm{o}} - H_{i}(\mathbf{x}_{i}^{\mathrm{f}} + \sqrt{\hat{\lambda}_{i}}\mathbf{X}_{i}^{\mathrm{f}}\mathbf{w})\right]^{\mathrm{T}}\mathbf{R}_{i}^{-1}\left[\mathbf{y}_{i}^{\mathrm{o}} - H_{i}(\mathbf{x}_{i}^{\mathrm{f}} + \sqrt{\hat{\lambda}_{i}}\mathbf{X}_{i}^{\mathrm{f}}\mathbf{w})\right]. (10)$$

3 Step 4. Calculate a perturbed analysis state as

$$\mathbf{x}_{i,j}^{\mathbf{a}} = \mathbf{x}_{i}^{\mathbf{a}} + \sqrt{\hat{\lambda}_{i}} \mathbf{X}_{i}^{\mathbf{f}} \mathbf{W}_{i,j}^{a} \tag{11}$$

- where  $\mathbf{W}_{i,j}^a$  is the *j*-th column of the matrix  $\mathbf{W}_i^a = \sqrt{m-1} \left( \ddot{J}_{i/\mathbf{w}_i^a} \right)^{-1/2}$  and  $\ddot{J}_{i/\mathbf{w}_i^a}$  is the
- 6 second-order derivative of  $J_i(\mathbf{w})$  at  $\mathbf{w}_i^{\mathrm{a}}$  (see Appendix B for details). Lastly, set
- 7 i = i + 1 and return to Step 1 for the next iteration.
- 8 For estimating the inflation factor, Li et al. (2009) proposed a scheme which
- 9 requires the tangent-linear operator of the observation operator (see Sect. 2.2.1 for the
- definition). In an effort to reduce computational cost of searching the minima of the
- objective function (10), Hunt et al. (2007) suggested the following linear
- 12 approximation,

13 
$$H_i(\mathbf{x}_i^f + \sqrt{\hat{\lambda}_i} \mathbf{X}_i^f \mathbf{w}) \approx H_i(\mathbf{x}_i^f) + \mathbf{Y}_i^f \mathbf{w}$$
 (12)

14 where

18

19

20

$$\mathbf{Y}_{i}^{\mathrm{f}} = \left(H_{i}(\sqrt{\hat{\lambda}_{i}}\left(\mathbf{x}_{i,1}^{\mathrm{f}} - \mathbf{x}_{i}^{\mathrm{f}}\right) + \mathbf{x}_{i}^{\mathrm{f}}\right) - H_{i}(\mathbf{x}_{i}^{\mathrm{f}}), H_{i}(\sqrt{\hat{\lambda}_{i}}\left(\mathbf{x}_{i,2}^{\mathrm{f}} - \mathbf{x}_{i}^{\mathrm{f}}\right) + \mathbf{x}_{i}^{\mathrm{f}}) - H_{i}(\mathbf{x}_{i}^{\mathrm{f}}),$$

16 ..., 
$$H_i(\sqrt{\hat{\lambda}_i}(\mathbf{x}_{i,m}^f - \mathbf{x}_i^f) + \mathbf{x}_i^f) - H_i(\mathbf{x}_i^f)$$
. (13)

17 In this study, this traditional ETKF approach is validated against other approaches.

#### 2.2. Simplified estimation methods in special cases

To compute the variational minimization in Eq. (10) operationally, one can directly

- 1 compute the explicit solution of the minima and iterate the process as in the 4D-Var
- 2 outer loop (Lorenc, 2003; Liu et al., 2008). However, doing so still requires repeatedly
- 3 calculating the nonlinear function  $H_i(\mathbf{x}_i^{\mathrm{f}} + \sqrt{\hat{\lambda}_i} \mathbf{X}_i^{\mathrm{f}} \mathbf{w})$  and its tangent-linear operator
- 4 (see Sect. 2.2.1 for the definition) which depend on  $\mathbf{w}$  and  $\mathbf{x}_i^{\text{f}}$ . In this subsection, we
- 5 propose an alternative procedure when the observation operator  $\boldsymbol{H}_i$  can be
- 6 approximated by its Taylor expansions.
- 7 2.2.1. First-order Taylor approximation for  $H_i$
- 8 The first-order Taylor approximation for  $H_i$  at the forecast state vector  $\mathbf{x}_i^{\mathrm{f}}$  is
- 9 defined as

10 
$$H_i(\mathbf{x}_i^{t}) \approx H_i(\mathbf{x}_i^{f}) + \dot{\mathbf{H}}_{i|\mathbf{x}_i^{f}}(\mathbf{x}_i^{t} - \mathbf{x}_i^{f}), \tag{14}$$

11 where

12 
$$\dot{\mathbf{H}}_{i|\mathbf{x}_{i}^{f}} = \begin{pmatrix} \frac{\partial h_{1,i}}{\partial \mathbf{x}_{1,i}} & \cdots & \frac{\partial h_{1,i}}{\partial \mathbf{x}_{n,i}} \\ \vdots & \ddots & \vdots \\ \frac{\partial h_{p_{i},i}}{\partial \mathbf{x}_{1,i}} & \cdots & \frac{\partial h_{p_{i},i}}{\partial \mathbf{x}_{n,i}} \end{pmatrix}_{\mathbf{x}=\mathbf{x}^{f}}$$

$$(15)$$

- is the first-order derivative of  $H_i$  evaluated at the forecast state  $\mathbf{x}_i^{\mathrm{f}}$  (tangent-linear
- operator). Then,  $\lambda_i$  can be estimated by minimizing the quadratic function

$$L_{1,i}(\lambda) = \operatorname{Tr}\left[\left(\mathbf{d}_{i}\mathbf{d}_{i}^{\mathrm{T}} - \lambda \mathbf{R}_{i}^{-1/2}\dot{\mathbf{H}}_{i|\mathbf{x}_{i}^{\mathrm{f}}}\hat{\mathbf{P}}_{i}\dot{\mathbf{H}}_{i|\mathbf{x}_{i}^{\mathrm{f}}}^{\mathrm{T}}\mathbf{R}_{i}^{-1/2} - \mathbf{I}\right)\left(\mathbf{d}_{i}\mathbf{d}_{i}^{\mathrm{T}} - \lambda \mathbf{R}_{i}^{-1/2}\dot{\mathbf{H}}_{i|\mathbf{x}_{i}^{\mathrm{f}}}\hat{\mathbf{P}}_{i}\dot{\mathbf{H}}_{i|\mathbf{x}_{i}^{\mathrm{f}}}^{\mathrm{T}}\mathbf{R}_{i}^{-1/2} - \mathbf{I}\right)^{\mathrm{T}}\right]. (16)$$

16 The analytic solution is

17 
$$\hat{\lambda}_{i} = \frac{\operatorname{Tr}\left[\mathbf{R}_{i}^{-1/2}\dot{\mathbf{H}}_{i|\mathbf{x}_{i}^{f}}\hat{\mathbf{P}}_{i}\dot{\mathbf{H}}_{i|\mathbf{x}_{i}^{f}}^{T}\mathbf{R}_{i}^{-1/2}\left(\mathbf{d}_{i}\mathbf{d}_{i}^{T}-\mathbf{I}\right)^{T}\right]}{\operatorname{Tr}\left[\mathbf{R}_{i}^{-1/2}\dot{\mathbf{H}}_{i|\mathbf{x}_{i}^{f}}\hat{\mathbf{P}}_{i}\dot{\mathbf{H}}_{i|\mathbf{x}_{i}^{f}}^{T}\mathbf{R}_{i}^{-1}\dot{\mathbf{H}}_{i|\mathbf{x}_{i}^{f}}\hat{\mathbf{R}}_{i}^{-1}\mathbf{H}_{i|\mathbf{x}_{i}^{f}}\mathbf{R}_{i}^{-1/2}\right]},$$
(17)

18 where

$$\hat{\mathbf{P}}_{i} = \mathbf{X}_{i}^{f} \left(\mathbf{X}_{i}^{f}\right)^{T} / (m-1). \tag{18}$$

Similarly,  $\mathbf{w}_i^a$  can be estimated by minimizing the multivariate quadratic function

$$\mathbf{3} \qquad J_{1,i}(\mathbf{w}) = \frac{1}{2}(m-1)\mathbf{w}^{\mathrm{T}}\mathbf{w} + \frac{1}{2}\left[\mathbf{y}_{i}^{\mathrm{o}} - H_{i}(\mathbf{x}_{i}^{\mathrm{f}}) - \sqrt{\hat{\lambda}_{i}}\dot{\mathbf{H}}_{i|\mathbf{x}_{i}^{\mathrm{f}}}\mathbf{X}_{i}^{\mathrm{f}}\mathbf{w}\right]^{\mathrm{T}}\mathbf{R}_{i}^{-1}\left[\mathbf{y}_{i}^{\mathrm{o}} - H_{i}(\mathbf{x}_{i}^{\mathrm{f}}) - \sqrt{\hat{\lambda}_{i}}\dot{\mathbf{H}}_{i|\mathbf{x}_{i}^{\mathrm{f}}}\mathbf{X}_{i}^{\mathrm{f}}\mathbf{w}\right]$$
(19)

4 and the analytic solution is

$$\mathbf{w}_{i}^{\mathrm{a}} = \left( (m-1)\mathbf{I} + \hat{\lambda} (\mathbf{X}_{i}^{\mathrm{f}})^{\mathrm{T}} \dot{\mathbf{H}}_{i|\mathbf{x}_{i}^{\mathrm{f}}}^{\mathrm{T}} \mathbf{R}_{i}^{-1} \dot{\mathbf{H}}_{i|\mathbf{x}_{i}^{\mathrm{f}}}^{\mathrm{T}} \mathbf{X}_{i}^{\mathrm{f}} \right)^{-1} \sqrt{\hat{\lambda}_{i}} (\mathbf{X}_{i}^{\mathrm{f}})^{\mathrm{T}} \dot{\mathbf{H}}_{i|\mathbf{x}_{i}^{\mathrm{f}}}^{\mathrm{T}} \mathbf{R}_{i}^{-1} \left( \mathbf{y}_{i}^{\mathrm{o}} - H_{i}(\mathbf{x}_{i}^{\mathrm{f}}) \right). \tag{20}$$

- 6 (see Appendix C for details).
- 7 2.2.2. Second-order Taylor approximation for  $H_i$
- The second-order Taylor approximation for  $H_i$  at  $\mathbf{x}_i^{\mathrm{f}}$  is defined as

9 
$$H_i(\mathbf{x}_i^{\mathsf{t}}) \approx H_i(\mathbf{x}_i^{\mathsf{f}}) + \dot{\mathbf{H}}_{i|\mathbf{x}_i^{\mathsf{f}}}(\mathbf{x}_i^{\mathsf{t}} - \mathbf{x}_i^{\mathsf{f}}) + \frac{1}{2} \Big( (\mathbf{x}_i^{\mathsf{t}} - \mathbf{x}_i^{\mathsf{f}})^{\mathsf{T}} \otimes \ddot{\mathbf{H}}_{i|\mathbf{x}_i^{\mathsf{f}}} \otimes (\mathbf{x}_i^{\mathsf{t}} - \mathbf{x}_i^{\mathsf{f}}) \Big), \tag{21}$$

- 10 where  $\dot{\mathbf{H}}_{i|\mathbf{x}_i^f}$  is the tangent-linear operator defined in Eq. (15), and
- 11  $\ddot{\mathbf{H}}_{i|\mathbf{x}_i^f} \equiv \left(\ddot{\mathbf{H}}_{1,i|\mathbf{x}_i^f}, \dots, \ddot{\mathbf{H}}_{p_i,i|\mathbf{x}_i^f}\right)^T$  is the second-order derivative of  $H_i$  at  $\mathbf{x}_i^f$ , which is an
- 12  $p_i$ -dimensional vector with the k-th element meaning the following Hessian matrix:

$$\mathbf{\ddot{H}}_{k,i|\mathbf{x}_{i}^{f}} \equiv \begin{pmatrix} \frac{\partial^{2} h_{k,i}}{\partial \mathbf{x}_{1,i} \partial \mathbf{x}_{1,i}} & \cdots & \frac{\partial^{2} h_{k,i}}{\partial \mathbf{x}_{1,i} \partial \mathbf{x}_{n,i}} \\ \vdots & \ddots & \vdots \\ \frac{\partial^{2} h_{k,i}}{\partial \mathbf{x}_{n,i} \partial \mathbf{x}_{1,i}} & \cdots & \frac{\partial^{2} h_{k,i}}{\partial \mathbf{x}_{n,i} \partial \mathbf{x}_{n,i}} \end{pmatrix} \Big|_{\mathbf{x}_{i}=\mathbf{x}_{i}^{f}} \tag{22}$$

- Here  $\otimes$  is the outer product operator, i.e., for two arbitrary *n*-dimensional vectors  $\mathbf{x}$
- 15 and y,

16 
$$\mathbf{x}^{\mathrm{T}} \otimes \ddot{\mathbf{H}}_{i|\mathbf{x}_{i}^{\mathrm{f}}} \otimes \mathbf{y} = \left\{ \mathbf{x}^{\mathrm{T}} \mathbf{H}_{1,i|\mathbf{x}_{i}^{\mathrm{f}}} \mathbf{y}, \dots, \mathbf{x}^{\mathrm{T}} \ddot{\mathbf{H}}_{p_{i},i|\mathbf{x}_{i}^{\mathrm{f}}} \mathbf{y} \right\}^{\mathrm{T}},$$
 (23)

- is a  $p_i$ -dimensional vector. Then,  $\lambda_i$  can be estimated by minimizing the polynomial
- 18 objective function of  $\lambda^{1/2}$

$$L_{2,i}(\lambda) = \operatorname{Tr} \left[ \left( \mathbf{d}_i \mathbf{d}_i^{\mathrm{T}} - \lambda \mathbf{R}_i^{-1/2} \dot{\mathbf{H}}_{i|\mathbf{x}_i^{\mathrm{f}}} \hat{\mathbf{P}}_i \dot{\mathbf{H}}_{i|\mathbf{x}_i^{\mathrm{f}}}^{\mathrm{T}} \mathbf{R}_i^{-1/2} - \lambda^{3/2} \mathbf{C}_{1,i}^{\mathrm{T}} - \lambda^{3/2} \mathbf{C}_{1,i}^{\mathrm{T}} - \lambda^2 \mathbf{C}_{2,i} - \mathbf{I} \right) \right]$$

$$\left(\mathbf{d}_{i}\mathbf{d}_{i}^{\mathrm{T}}-\lambda\mathbf{R}_{i}^{-1/2}\dot{\mathbf{H}}_{i|\mathbf{x}_{i}^{\mathrm{f}}}\hat{\mathbf{P}}_{i}\dot{\mathbf{H}}_{i|\mathbf{x}_{i}^{\mathrm{f}}}^{\mathrm{T}}\mathbf{R}_{i}^{-1/2}-\lambda^{3/2}\mathbf{C}_{1,i}^{\mathrm{T}}-\lambda^{3/2}\mathbf{C}_{1,i}^{\mathrm{T}}-\lambda^{2}\mathbf{C}_{2,i}^{\mathrm{T}}-\mathbf{I}\right)^{\mathrm{T}},$$
(24)

2 where

$$\mathbf{C}_{1,i} = \frac{1}{2(m-1)} \sum_{j=1}^{m} \left[ \mathbf{R}_{i}^{-1/2} \dot{\mathbf{H}}_{i|\mathbf{x}_{i}^{f}} \sqrt{\lambda_{i}} \left( \mathbf{x}_{i,j}^{f} - \mathbf{x}_{i}^{f} \right) \left( \left( \mathbf{x}_{i,j}^{f} - \mathbf{x}_{i}^{f} \right)^{T} \otimes \ddot{\mathbf{H}}_{i|\mathbf{x}_{i}^{f}} \otimes \left( \mathbf{x}_{i,j}^{f} - \mathbf{x}_{i}^{f} \right) \right)^{T} \mathbf{R}_{i}^{-1/2} \right], \quad (25)$$

4 and

$$\mathbf{5} \qquad \mathbf{C}_{2,i} = \frac{1}{4(m-1)} \sum_{i=1}^{m} \left[ \mathbf{R}_{i}^{-1/2} \left( \left( \mathbf{x}_{i,j}^{f} - \mathbf{x}_{i}^{f} \right)^{T} \otimes \ddot{\mathbf{H}}_{i|\mathbf{x}_{i}^{f}} \otimes \left( \mathbf{x}_{i,j}^{f} - \mathbf{x}_{i}^{f} \right) \right) \left( \left( \mathbf{x}_{i,j}^{f} - \mathbf{x}_{i}^{f} \right)^{T} \otimes \ddot{\mathbf{H}}_{i|\mathbf{x}_{i}^{f}} \otimes \left( \mathbf{x}_{i,j}^{f} - \mathbf{x}_{i}^{f} \right) \right)^{T} \mathbf{R}_{i}^{-1/2} \right], (26)$$

- 6 are two  $m \times m$  matrices.
- 7 Moreover,  $\mathbf{w}_i^a$  can be estimated by minimizing the multivariate polynomial objective
- 8 function

$$9 J_{2,i}(\mathbf{w}) \approx \frac{1}{2} (m-1) \mathbf{w}^{\mathrm{T}} \mathbf{w} + \frac{1}{2} \left[ \mathbf{y}_{i}^{\mathrm{o}} - H_{i}(\mathbf{x}_{i}^{\mathrm{f}}) - \sqrt{\hat{\lambda}_{i}} \dot{\mathbf{H}}_{i|\mathbf{x}_{i}^{\mathrm{f}}} \mathbf{X}_{i}^{\mathrm{f}} \mathbf{w} - \frac{\hat{\lambda}_{i}}{2} \left( (\mathbf{X}_{i}^{\mathrm{f}} \mathbf{w})^{\mathrm{T}} \otimes \dot{\mathbf{H}}_{i|\mathbf{x}_{i}^{\mathrm{f}}} \otimes (\mathbf{X}_{i}^{\mathrm{f}} \mathbf{w}) \right) \right]^{\mathrm{T}}$$

$$\mathbf{R}_{i}^{-1} \left[ \mathbf{y}_{i}^{o} - H_{i}(\mathbf{x}_{i}^{f}) - \sqrt{\hat{\lambda}_{i}} \dot{\mathbf{H}}_{i|\mathbf{x}_{i}^{f}} \mathbf{X}_{i}^{f} \mathbf{w} - \frac{\hat{\lambda}_{i}}{2} \left( (\mathbf{X}_{i}^{f} \mathbf{w})^{T} \otimes \ddot{\mathbf{H}}_{i|\mathbf{x}_{i}^{f}} \otimes (\mathbf{X}_{i}^{f} \mathbf{w}) \right) \right]$$
(27)

11 (see Appendix D for details).

12

13

### 2.3 Validation statistics

- In the following experiments, the "true" state  $\mathbf{x}_i^{t}$  is known by experimental
- design and is non-dimensional. In this case, we can use the Root Mean Square Error of
- the Analysis state (A-RMSE) to evaluate the accuracy of the assimilation results. The
- 18 A-RMSE at the i-th step is defined as

19 
$$A-RMSE = \sqrt{\frac{1}{n}} \left\| \mathbf{x}_i^{a} - \mathbf{x}_i^{t} \right\|^2, \qquad (28)$$

- where  $\|\cdot\|$  denotes the Euclidean norm and n is the dimension of the state vector. A
- 2 smaller A-RMSE indicates a better performance of the assimilation scheme.
- Following Anderson (2007) and Liang et al. (2012), the Root Mean Square Error
- 4 of the Forecast state (F-RMSE) and the Spread of the Forecast state (F-Spread) at the
- 5 i-th step are defined as

6 F-RMSE = 
$$\sqrt{\frac{1}{n} \|\mathbf{x}_{i}^{f} - \mathbf{x}_{i}^{t}\|^{2}}$$
 (29)

7 and

8 F-Spread = 
$$\sqrt{\frac{1}{n(m-1)} \sum_{j=1}^{m} \left\| \mathbf{x}_{i,j}^{f} - \mathbf{x}_{i}^{f} \right\|^{2}}$$
 (30)

8 Roughly speaking, if  $\mathbf{x}_{i,j}^{\text{f}}$  and  $\mathbf{x}_{i}^{\text{t}}$  are identically distributed with a mean value of  $\mathbf{x}_{i}^{\text{f}}$ ,

then F-RMSE and F-Spread should be consistent with each other. This is more likely

the case if the model error is small. In general, the F-RMSE can be decomposed into an

12 F-Spread component and a model error component, so it is larger than F-Spread (see

Appendix B of Wu et al. (2013) for a detailed proof). Beside model error, the

nonlinearities and the sampling error may also affect the consistency between F-RMSE

and F-Spread as it is discussed later in this paper.

16

13

14

15

# 3. Experiments with the Lorenz-96 model

18

- In Sect. 2.1, we outlined the general ETKF assimilation scheme with
- 20 Second-order Least Squares (SLS) error covariance matrix inflation. In Sect. 2.2, we
- 21 proposed simplified estimation methods for two special cases where  $H_i$  either is

- tangent-linear (Sect. 2.2.1) or can be approximated by the second-order Taylor
- 2 expansion (Sect. 2.2.2). In this section, we apply these assimilation schemes to the
- 3 Lorenz-96 model (Lorenz, 1996) with model errors and a nonlinear observation system
- 4 because it is a nonlinear dynamical system with properties relevant to realistic forecast
- 5 problems.

7

## 3.1. Description of the dynamic and observation system

- 9 The Lorenz-96 model (Lorenz, 1996) is a strongly nonlinear dynamical system
- with quadratic nonlinearity governed by the equation

11 
$$\frac{dX_k}{dt} = (X_{k+1} - X_{k-2})X_{k-1} - X_k + F, \qquad (31)$$

- where  $k = 1, 2, \dots, K$  (K = 40, so there are 40 variables). We apply the cyclic
- boundary conditions  $X_{-1} = X_{K-1}, X_0 = X_K, X_{K+1} = X_1$ . The dynamics of Eq. (31) are
- "atmosphere-like" in that the three terms on the right-hand side consist of a nonlinear
- advection-like term, a damping term and an external forcing term, respectively. These
- terms can be thought of as a given atmospheric quantity (e.g., zonal wind speed)
- distributed on a latitude circle.
- We solve Eq. (31) using the fourth-order Runge-Kutta time integration scheme
- 19 (Butcher, 2003) with a time step of 0.05 non-dimensional units to derive the true state.
- 20 This is equivalent to about 6 hours in real time, assuming that the characteristic
- 21 time-scale of the dissipation in the atmosphere is 5 days (Lorenz, 1996). In our
- assimilation schemes, we set F=8 so that the leading Lyapunov exponent implies an

- 1 error-doubling time of approximately 8 time steps (i.e., 0.4 non-dimensional time units)
- and the fractal dimension of the attractor is 27.1 (Lorenz and Emanuel, 1998). The
- 3 initial condition is chosen to be  $X_k = F$  when  $k \neq 20$  and  $X_{20} = 1.001F$ .
- 4 Because the microwave brightness temperature is an exponential function of soil
- 5 temperature, we use the exponential observation function to mimic the radiative
- 6 transfer model in this study. Suppose the synthetic observation generated at the k-th
- 7 model grid point is

8 
$$y_{k,i}^{o} = x_{k,i}^{t} \exp \left\{ \alpha x_{k,i}^{t} \right\} + \varepsilon_{k,i},$$
 (32)

- 9 where  $k = 1, \dots, p_i$ , and  $\mathbf{\varepsilon}_i = \left\{ \varepsilon_{1,i}, \varepsilon_{2,i}, \dots, \varepsilon_{p_i,i} \right\}^T$  is the observation error vector with
- mean zero and covariance matrix  $\mathbf{R}_i$ . Here,  $\alpha$  is a parameter controlling the
- nonlinearity of the observation operator, and  $\alpha = 0$  corresponds to the linear case. All
- 40 model variables are observed in our experiments. Suppose the observation errors are
- spatially correlated. The leading-diagonal elements of  ${f R}_i$  are  $\sigma_{_0}^2=1$  , and the
- off-diagonal elements at site pair (j, k) are

15 
$$\mathbf{R}_{i}(j,k) = \sigma_{0}^{2} \times 0.5^{\min(|j-k|,40-|j-k|)}. \tag{33}$$

- With the exponential observation function and spatially correlated observation errors,
- 17 the proposed scheme may potentially be applied to assimilate remote sensing
- observations and radiance data.
- We added model errors in the Lorenz-96 model because they are inevitable in real
- 20 dynamic systems. The model is a forced dissipative model with a parameter F that
- 21 controls the strength of the forcing (Eq. (31)). It behaves quite differently with
- different values of F, and it produces chaotic systems with integer values of F larger

- than 3. Thus, we used various values of F to simulate a wide range of model errors
- while retaining F=8 when generating the "true" state. These observations were then
- assimilated with F=4, 5, ..., 12. We simulated observations every 4 time steps for
- 4 100,000 steps to ensure robust results (Sakov and Oke, 2008; Oke et al., 2009). The
- 5 ensemble size is 30.

7

### 3.2. Assimilation results

- 9 In this section, we examine the following five data assimilation methods
- 10 corresponding to five different treatments of nonlinearity in inflation factor estimation
- and optimization:
- 12 ETKF: Traditional ETKF in linear approximation (Eq. (12)) and optimization (Eq.
- 13 (10)).
- 14 TT: Tangent-linear approximation in both inflation (Eq. (17)) and optimization
- 15 (Eq. (20))
- TN: Tangent-linear approximation in inflation (Eq. (17)) and nonlinearity in
- optimization (Eq. (10))
- SS: Second-order approximation in both inflation (Eq. (24)) and optimization (Eq.
- 19 (27))
- NN: Nonlinearity in both inflation (Eq. (5)) and optimization (Eq. (10)).
- The corresponding time-mean A-RMSEs of these assimilation schemes with
- $\alpha = 0.1$  and F=4, 5, ..., 12, over 100,000 time steps are plotted in Fig. 1(a). First, the

1 figure clearly shows that for each estimation method, the A-RMSE increases as F

becomes increasingly distant from the true value of 8.

2

3 Moreover, method NN has a smaller A-RMSE uniformly over all values of F than method TN, indicating that the proposed nonlinear inflation estimation (Eq. (5)) 4 5 performs better than the tangent-linear inflation scheme (Eq. (17). On the other hand, the A-RMSEs of methods SS and TN are close and smaller than that of method TT, 6 suggesting that the second-order Taylor approximation method is comparable to the 7 partial nonlinear method and is better than the first-order Taylor approximation method. 8 9 Lastly, the traditional ETKF method has the largest A-RMSE, which implies that although the linear approximation is computationally more efficient, it may introduce 10 larger analysis error. 11 12 For the Lorenz-96 model with large error (F=12), the time-mean A-RMSEs and F-RMSEs of the five methods are given in Table 1 as well as the time-mean values of 13 the objective functions. The function represents the second-order distance of the 14 squared innovation statistic  $(\mathbf{d}_i \mathbf{d}_i^T)$  to its expectation. Generally speaking, for a more 15 accurate assimilation scheme, the realization of  $\mathbf{d}_i \mathbf{d}_i^{\mathrm{T}}$  should be closer to its 16 expectation and therefore the value of the objective function should be smaller. It can 17 be seen that the full nonlinear method (NN) has both the smallest A-RMSE and 18 F-RMSE, while the traditional linear approximation method (ETKF) has the largest 19 RMSEs. The second-order Taylor approximation method (SS) performs similarly to the 20 21 partial nonlinear method (TN), but better than the first-order Taylor approximation method (TT). In the majority of the cases, a smaller error corresponds to a smaller 22

value of the objective function L. The ratios of F-RMSEs over A-RMSEs are also listed

2 in Table 1, which can be considered as a measurement of the improvement gained at

3 the analysis step. All the ratios are larger than 1, which indicate that the analysis state

4 is better than the forecast state. Among all methods, the ratio is largest for the method

TN, which indicates the largest error reduction at the analysis step.

To illustrate the variation of A-RMSE with respect to the parameter  $\alpha$ , the corresponding time-mean A-RMSEs of different assimilation schemes with F=12 and  $\alpha=0,\ 0.02,\ 0.04,\ 0.06,\ 0.08.$  0.1 are plotted in Fig. 1(b). It shows that all the schemes have the same A-RMSE with  $\alpha=0$  (i.e. the observation operator is linear), indicating that there is no difference among them. For each scheme, the A-RMSE increases as the parameter  $\alpha$  increases from 0 to 0.1. The magnitude relation of all schemes is basically consistent with that in Fig. 1(a). The larger the parameter  $\alpha$  is, the bigger difference the different schemes have.

To investigate the consistency between F-RMSE and F-Spread, we present the time-mean values of the five methods for cases F=12 and F=8 in Tables 2 and 3, respectively, as well as the ratios of F-RMSE over F-Spread. It is easy to see that in all cases, the F-RMSEs are larger than F-Spreads, and therefore, all ratios are greater than 1. However, the ratio of the full nonlinear method (NN) is the smallest, while the ratio of the linear approximation method is the largest. The ratio of the second-order approximation method (SS) is comparable to that of the partial nonlinear method (TN), but smaller than that of the first-order approximation method (TT). This suggests that the ensemble perturbed predictions are the most (least) reasonable for method NN

- 1 (ETKF). Moreover, the ratios with F=8 are much closer to 1 than those with F=12
- because the model error with F=12 is much larger than that with F=8 (see Sect. 2.3).

4

### 3.3. Impacts of Taylor approximations

- In Sect. 3.2, we see that the A-RMSEs derived from the five ETKF assimilation
- schemes are close when F is close to the true value of 8 but are different when F
- 8 departs from 8. This effect may depend on how well the Taylor expansions
- 9 approximate the nonlinear observation operator  $H_i$ .
- For example, the Taylor expansion of the *k*-th component of observation operator
- 11  $H_i(\mathbf{x}) = \mathbf{x} \exp\{\alpha \mathbf{x}\}$  (Eq. (32)) with  $\alpha = 0.1$  around the forecast state  $\mathbf{x}_{k,i}^f$  is
- $12 \qquad x_{k,i}^{t} \exp\left\{0.1x_{k,i}^{t}\right\} = x_{k,i}^{f} \exp\left\{0.1x_{k,i}^{f}\right\} + \left(1 + 0.1x_{k,i}^{f}\right) \exp\left\{0.1x_{k,i}^{f}\right\} \left(x_{k,i}^{t} x_{k,i}^{f}\right)$

$$+ (0.2 + 0.01x_{k,i}^{f}) \exp\{0.1x_{k,i}^{f}\} (x_{k,i}^{t} - x_{k,i}^{f})^{2} + \cdots.$$
 (34)

- To verify how well the Taylor expansions approximate the nonlinear observation
- operator  $H_i$ , we calculate the ratios of the Taylor expansion residuals over
- $x_{k,i}^{t} \exp\{0.1x_{k,i}^{t}\}$ . If a ratio falls outside the interval [-0.1, 0.1], then the corresponding
- 17 residual cannot be regarded as being of a higher order infinitesimal and hence cannot
- be ignored. Therefore, a larger proportion of the ratios falling outside the interval [-0.1,
- 19 0.1] indicates a worse Taylor expansion and vice versa.
- The proportions of the ratios that fall outside the interval [-0.1, 0.1] are plotted in
- Fig. 2, which shows that when F=8, the proportions are 0.0169 and 0.0006 for the
- 22 first-order and second-order Taylor expansions, respectively. This result indicates that

at almost all times and locations, both the first-order and second-order Taylor expansions are good approximations of  $x_{k,i}^t \exp\{0.1x_{k,i}^t\}$ . However, when F=12, at approximately 47% (19%) of the times and locations,  $x_{k,i}^t \exp\left\{0.1x_{k,i}^t\right\}$  cannot be adequately approximated by its first (second) order Taylor expansion. Therefore, the A-RMSEs derived by the five ETKF schemes are quite different. This example also indicates that the success of the Taylor approximation method depends on both the smoothness of  $H_i$  and the range of forecast states. It seems that for the same strongly nonlinear observation operator, the larger the model error, the less success of the Taylor approximation.

# 4. Discussions

# 4.1. Inflation

It is widely recognized that the initial estimates of ensemble forecast errors should be inflated to improve assimilated results. To date, however, all of the existing adaptive inflation schemes in ETKF are based on the assumption that the observation operator is linear or tangent-linear (e.g., Li et al., 2009; Miyoshi, 2011). In this study, a method to estimate the multiplicative inflation factors is proposed for general nonlinear observation operators.

Historically, in systems such as the Met Office ETKF (Flowerdew and Bowler, 2011), the need for inflation arises primarily due to spurious correlations that cause the

raw analysis ensemble to be severely under-spread even when the background ensemble is well-spread. In this case, therefore, inflation must be applied to the analysis ensemble to correctly respond to the actual analysis uncertainty in the nonlinear forecast step. Inflation of the background ensemble may be more appropriate when the inflation primarily represents forecast model error, although stochastic physics or additive inflation may also be appropriate in this case (Hamill and Whitaker,

7 2005; Wu et al., 2013).

Our choice to inflate the background ensemble is crucial to the ability of finding a direct nonlinear solution for Eqs. (5)-(7) because of the way the inflation factor appears in these equations. The objective function for estimating the multiplicative inflation factors is the second-order distance between the expectations of the squared innovation and its realization, which also makes the rms spread equal to the rms error (e.g., Palmer et al., 2006; Wang and Bishop, 2003; Flowerdew and Bowler, 2011).

The proposed nonlinear method is tested using the Lorenz-96 model with nonlinear observation systems (Sect. 3.2). The resulting A-RMSEs are clearly smaller than those of the first-order Taylor approximation in the estimation of the inflation factor. This indicates that the proposed full nonlinear inflation method is better than the first-order Taylor approximation inflation method in the case of nonlinear observation operators (i.e., method NN is better than method TN). In addition, the F-RMSE and F-Spread of the proposed nonlinear method are more consistent than those of the first-order Taylor approximation method. The second-order approximation method for estimating inflation factors while using the nonlinear optimization scheme is also

- investigated. The corresponding A-RMSE is 2.20 for the forcing parameter F=12 and
- parameter of observation operator  $\alpha = 0.1$ , which is larger than that of method TN and
- 3 smaller than that of method NN.
- 4 The proposed inflation methods work well in the case where observation errors
- 5 are spatially correlated. Some data assimilation schemes assume the observation error
- 6 covariance matrix to be diagonal for simplicity and ease of computation (e.g.,
- 7 Anderson 2007, 2009). However, because satellite observations often contain
- 8 significantly correlated errors, the observation error covariance matrix has nonzero
- 9 off-diagonal entries (Miyoshi et al., 2013). The inflation method proposed in this study
- 10 can be applied to assimilate such observations.
- In many practical experiments, the inflation factor is constant in time and is
- chosen by trial and error to give the assimilation with the most favourable statistics (e.g.
- Anderson and Anderson 1999). For testing the fixed-tuned inflation method, suppose
- 14  $\mathbf{x}_{i}^{\mathrm{a}}(\lambda)$  and  $\mathbf{x}_{i}^{\mathrm{f}}(\lambda)$  are the analysis sate and forecast state using time invariant inflation
- 15 factor  $\lambda$ . Then the statistics  $\sum_{i=1}^{N} \sqrt{\frac{1}{p_i} \left\| \mathbf{y}_i^{\circ} H_i(\mathbf{x}_i^{\mathrm{a}}(\lambda)) \right\|^2}$  and  $\sum_{i=1}^{N} \sqrt{\frac{1}{p_i} \left\| \mathbf{y}_i^{\circ} H_i(\mathbf{x}_i^{\mathrm{f}}(\lambda)) \right\|^2}$  are
- minimized to tune the  $\lambda$  respectively. When Eq (10) is minimized to estimate the
- 17 weights of perturbed analysis states, the corresponding A-RMSEs of the two
- fixed-tuned methods are estimated as 2.97 and 2.85 respectively which are larger than
- that of method SS (2.29). The ratios of F-RMSE to F-Spread are estimated as 3.14 and
- 20 3.45 respectively which are also larger than 1.80 of method SS (see Table 1). All these
- 21 facts indicate than the empirical estimation method for the inflation factor is not as
- 22 good as method SS.

# 4.2. Second-order Taylor approximation

3

4

5

6

7

8

9

10

11

12

13

14

15

16

17

18

19

20

21

22

In Sect.s 3.2, we showed that the ETKF scheme equipped with our proposed nonlinear inflation method leads to the smallest A-RMSE in all ETKF schemes analysed in this study. However, this ETKF scheme requires repeated calculation of the nonlinear observation functions  $H_i(\mathbf{x}_i^f + \sqrt{\lambda} \left(\mathbf{x}_{i,j}^f - \mathbf{x}_i^f\right))$  and  $H_i(\mathbf{x}_i^f + \sqrt{\hat{\lambda}_i} \mathbf{X}_i^f \mathbf{w})$  when minimizing the objective functions  $L_i(\lambda)$  and  $J_i(\mathbf{w})$ . To reduce the computational cost, a commonly used approach is to substitute  $H_i$  by its tangent-linear operator (i.e., first-order Taylor expansion). However, this approach comes at the cost of losing estimation quality, as we have shown in this study. As an effort to strike a balance between the estimation quality and computational cost, the nonlinear observation operator  $H_i$  in the objective functions  $L_i(\lambda)$  and  $J_i(\mathbf{w})$  is substituted by its second-order Taylor expansion. This is because (1) the second-order Taylor expansion is a better approximation of  $H_i$  than its tangent-linear operator; (2) with second-order Taylor expansion, the inflation factor  $\lambda$  and the weight vector  $\mathbf{w}$  are concentrated out of  $H_i$ , so the objective functions (Eqs. (24) and (27)) become polynomials, for which a minima is easier to derive; and (3) the second-order derivative of  $H_i$  is required for estimating ensemble analysis states (Eq. (11)) in the ETKF scheme, so its computation is not an additional task. The accuracy of the ETKF scheme with the second-order Taylor approximation is

examined in Sect. 3.2. The results suggest that the scheme is more accurate than the

- 1 ETKF scheme based on the first-order Taylor approximation and is comparable with
- 2 the scheme based on nonlinear optimization and tangent-linear multiplicative inflation.
- 3 However, it is less accurate than the nonlinear optimization and nonlinear inflation
- 4 estimation ETKF scheme proposed in this study. On the other hand, both schemes have
- 5 similar F-RMSE over F-Spread ratios.
- Despite the advantage that the objective functions (Eqs. (24) and (27)) are easier
- 7 to minimize, the computational cost of the ETKF with the second-order Taylor
- 8 approximation may increase from computing  $(\mathbf{X}_{i}^{\mathrm{f}}\mathbf{w})^{\mathrm{T}}\ddot{\mathbf{H}}_{i|\mathbf{x}_{i}^{\mathrm{f}},k}\mathbf{X}_{i}^{\mathrm{f}}\mathbf{w}$ . Because the most
- 9 typical nonlinear observation operator in numerical weather prediction is the radiative
- transfer model RTTOV, the related computational issue is discussed and is documented
- in Appendix E. In fact, unlike forecast operators, the observation operators are usually
- localized, and therefore, the computation of  $(\mathbf{X}_{i}^{\mathrm{f}}\mathbf{w})^{\mathrm{T}}\ddot{\mathbf{H}}_{i\mathbf{x}_{i}^{\mathrm{f}}k}\mathbf{X}_{i}^{\mathrm{f}}\mathbf{w}$  is still feasible. For
- the observation operators which are not localized, the computation of the second-order
- term may be complex.
- In additional, there are other ways to address this problem. For example, in the
- deterministic variational framework, Met Office re-linearizes the observation operator
- every 10 iterations (Rawlins et al., 2007), and ECMWF uses a nonlinear outer loop.
- Both approaches retain the efficiency of a tangent-linear approximation in the inner
- 19 loop, while allowing for nonlinearity at a higher level. To better understand the efficacy
- 20 of the ETKF scheme with second-order Taylor approximation, a more careful
- 21 comparison with alternative assimilation schemes is necessary. We plan to face this
- challenge in the near future.

#### 4.3. Caveats

3

4

5

6

7

8

9

10

11

12

13

14

15

16

17

18

19

20

21

22

cannot be localized.

This study assumes the inflation factor to be constant in space, but this is apparently not the case in many practical applications, specifically when observations are sparse. Applying the same inflation value to all state variables may overinflate the forecast errors of the state variables without observations (Hamill and Whitaker, 2005; Anderson, 2009; Miyoshi et al., 2010; Miyoshi and Kunii, 2012). If the forecast model has a large error, a multiplicative inflation may not be effective enough to improve the assimilation results. In this case, the additive inflation and localization technique may be applied to further improve the assimilation quality (Wu et al., 2013). This study also assumes that the analysis increment can be expressed as a linear combination of ensemble forecast errors (Eq. (8)). This assumption is true if the observation operator is tangent-linear, but the nonlinear observation operator can affect the combination of possible increments that produce the optimal analysis (Yang et al., 2012). However, our examples demonstrate that the proposed ETKF methods can still work well when the observation operators are not tangent-linear. For general nonlinear or even non-smooth radiative transfer operators (Steward et al. 2012), the utility of higher-order elements in Taylor expansion may be questionable. Also, the development of the second order term may be time consuming and difficult in case of complex observation operators, especially when the observation operators

- At the last but not the least, the results concluded in this study are related to the
- 2 Lorenz-96 experiment and may not be regarded as general rules. However, they can
- 3 serve as counter examples to validate some ideas.

1

# **5. Conclusions**

6

7

8

9

10

11

12

13

14

15

16

17

18

19

20

In this study, a new approach to inflating the ensemble forecast errors is proposed for the ETKF with a nonlinear observation operator. For an idealized model, it is shown that the proposed inflation approach can reduce analysis error compared with the tangent-linear multiplicative inflation, despite it being computationally more expensive. An ETKF scheme with the second-order Taylor approximation is also proposed. In terms of analysis error, the scheme is better than the first-order Taylor approximation ETKF scheme and traditional ETKF scheme, especially when the model error is larger. However, it is comparable to the scheme based on nonlinear optimization and tangent-linear multiplicative inflation. The proposed ETKF scheme with nonlinear optimization and nonlinear inflation was found to be the best among all schemes presented in this study. Finally, the proposed method is computationally feasible to assimilate satellite observations with radiative transfer models as the nonlinear observation operators (see Appendix E) which are broadly used in atmospheric, ocean and land data assimilations.

In the future studies, we plan to further investigate the computational efficiency of the proposed ETKF schemes and to validate them using more sophisticated dynamic 1 models and observation systems.

2

### 3 Appendix A: Derivation of Eq. (6)

- The estimation of the inflation factors  $\lambda$  is based on the innovation statistic
- 5 normalized by the square root of the observation error covariance matrix

$$\mathbf{d}_{i} = \mathbf{R}_{i}^{-1/2} \left( \mathbf{y}_{i}^{o} - H_{i}(\mathbf{x}_{i}^{f}) \right)$$

$$= \mathbf{R}_{i}^{-1/2} \left( \mathbf{y}_{i}^{o} - H_{i}(\mathbf{x}_{i}^{t}) \right) + \mathbf{R}_{i}^{-1/2} \left( H_{i}(\mathbf{x}_{i}^{t}) - H_{i}(\mathbf{x}_{i}^{f}) \right), \tag{A1}$$

- 8 where  $\mathbf{y}_{i}^{o}$ ,  $\mathbf{x}_{i}^{f}$  and  $\mathbf{x}_{i}^{t}$  are the observation, forecast and true state vector at the *i*-th
- 9 time step, respectively, and  $H_i$  is the observation operator. The mean value of  $\mathbf{d}_i \mathbf{d}_i^{\mathsf{T}}$  is

$$E(\mathbf{d}_{i}\mathbf{d}_{i}^{T}) = E\left[\left(\mathbf{R}_{i}^{-1/2}\left(\mathbf{y}_{i}^{o} - H_{i}(\mathbf{x}_{i}^{t})\right) + \mathbf{R}_{i}^{-1/2}\left(H_{i}(\mathbf{x}_{i}^{t}) - H_{i}(\mathbf{x}_{i}^{t})\right)\right)\left(\mathbf{R}_{i}^{-1/2}\left(\mathbf{y}_{i}^{o} - H_{i}(\mathbf{x}_{i}^{t})\right) + \mathbf{R}_{i}^{-1/2}\left(H_{i}(\mathbf{x}_{i}^{t}) - H_{i}(\mathbf{x}_{i}^{t})\right)\right]^{T}\right]. (A2)$$

- where E is the expectation operator. Especially, if the observation operator is a linear
- matrix  $(H_i)$ , Eq. (A2) can be simplified to

13 
$$E(\mathbf{d}_{i}\mathbf{d}_{i}^{\mathrm{T}}) = \mathbf{R}_{i}^{-1/2}\mathbf{H}_{i}\hat{\mathbf{P}}_{i}\mathbf{H}_{i}^{\mathrm{T}}\mathbf{R}_{i}^{-1/2} + \mathbf{I}, \qquad (A3)$$

- where I is the  $p_i \times p_i$  identity matrix. Then the covariance matrix of the random
- vector  $\mathbf{d}_i$  can be expressed as a second-order regression equation (Wang and Leblanc,
- 16 2008):

$$\mathbf{17} \qquad \mathbf{d}_{i}\mathbf{d}_{i}^{\mathrm{T}} = E\left[\left(\mathbf{R}_{i}^{-1/2}\left(\mathbf{y}_{i}^{\mathrm{o}} - H_{i}(\mathbf{x}_{i}^{\mathrm{t}})\right) + \mathbf{R}_{i}^{-1/2}\left(H_{i}(\mathbf{x}_{i}^{\mathrm{t}}) - H_{i}(\mathbf{x}_{i}^{\mathrm{f}})\right)\right)\left(\mathbf{R}_{i}^{-1/2}\left(\mathbf{y}_{i}^{\mathrm{o}} - H_{i}(\mathbf{x}_{i}^{\mathrm{t}})\right) + \mathbf{R}_{i}^{-1/2}\left(H_{i}(\mathbf{x}_{i}^{\mathrm{t}}) - H_{i}(\mathbf{x}_{i}^{\mathrm{f}})\right)\right)^{\mathrm{T}}\right] + \mathbf{\Xi}, \quad (\mathbf{A4})$$

where  $\Xi$  is a zero-mean error matrix. The expectation in (A4) has the decomposition

$$E\left[\left(\mathbf{R}_{i}^{-1/2}\left(\mathbf{y}_{i}^{o}-H_{i}(\mathbf{x}_{i}^{t})\right)+\mathbf{R}_{i}^{-1/2}\left(H_{i}(\mathbf{x}_{i}^{t})-H_{i}(\mathbf{x}_{i}^{t})\right)\right)\left(\mathbf{R}_{i}^{-1/2}\left(\mathbf{y}_{i}^{o}-H_{i}(\mathbf{x}_{i}^{t})\right)+\mathbf{R}_{i}^{-1/2}\left(H_{i}(\mathbf{x}_{i}^{t})-H_{i}(\mathbf{x}_{i}^{t})\right)\right)^{\mathrm{T}}\right]$$

$$= E \left[ \mathbf{R}_{i}^{-1/2} \left( \mathbf{y}_{i}^{o} - H_{i}(\mathbf{x}_{i}^{t}) \right) \left( \mathbf{y}_{i}^{o} - H_{i}(\mathbf{x}_{i}^{t}) \right)^{\mathrm{T}} \mathbf{R}_{i}^{-1/2} \right] + E \left[ \mathbf{R}_{i}^{-1/2} \left( H_{i}(\mathbf{x}_{i}^{t}) - H_{i}(\mathbf{x}_{i}^{t}) \right) \left( H_{i}(\mathbf{x}_{i}^{t}) - H_{i}(\mathbf{x}_{i}^{t}) \right)^{\mathrm{T}} \mathbf{R}_{i}^{-1/2} \right]$$

$$+E\left[\mathbf{R}_{i}^{-1/2}\left(\mathbf{y}_{i}^{o}-H_{i}(\mathbf{x}_{i}^{t})\right)\left(H_{i}(\mathbf{x}_{i}^{t})-H_{i}(\mathbf{x}_{i}^{t})\right)^{\mathsf{T}}\mathbf{R}_{i}^{-1/2}\right]+E\left[\mathbf{R}_{i}^{-1/2}\left(H_{i}(\mathbf{x}_{i}^{t})-H_{i}(\mathbf{x}_{i}^{t})\right)\left(\mathbf{y}_{i}^{o}-H_{i}(\mathbf{x}_{i}^{t})\right)^{\mathsf{T}}\mathbf{R}_{i}^{-1/2}\right]. \tag{A5}$$

- Assuming the forecast and observation errors are statistically independent, we
- 23 have

$$E\left[\mathbf{R}_{i}^{-1/2}\left(\mathbf{y}_{i}^{o}-H_{i}(\mathbf{x}_{i}^{t})\right)\left(H_{i}(\mathbf{x}_{i}^{t})-H_{i}(\mathbf{x}_{i}^{t})\right)^{\mathsf{T}}\mathbf{R}_{i}^{-1/2}\right]=\mathbf{R}_{i}^{-1/2}E\left[\left(\mathbf{y}_{i}^{o}-H_{i}(\mathbf{x}_{i}^{t})\right)\left(H_{i}(\mathbf{x}_{i}^{t})-H_{i}(\mathbf{x}_{i}^{t})\right)^{\mathsf{T}}\right]\mathbf{R}_{i}^{-1/2}=\mathbf{0},\quad (A6)$$

$$E \left[ \mathbf{R}_{i}^{-1/2} \left( H_{i}(\mathbf{x}_{i}^{t}) - H_{i}(\mathbf{x}_{i}^{t}) \right) \left( \mathbf{y}_{i}^{o} - H_{i}(\mathbf{x}_{i}^{t}) \right)^{T} \mathbf{R}_{i}^{-1/2} \right] = \mathbf{R}_{i}^{-1/2} E \left[ \left( H_{i}(\mathbf{x}_{i}^{t}) - H_{i}(\mathbf{x}_{i}^{t}) \right) \left( \mathbf{y}_{i}^{o} - H_{i}(\mathbf{x}_{i}^{t}) \right)^{T} \right] \mathbf{R}_{i}^{-1/2} = \mathbf{0}.$$
(A7)

From Eq. (2),  $\mathbf{y}_i^{\text{o}} - H_i(\mathbf{x}_i^{\text{t}})$  is the observation error at the *i*-th time step, and hence,

$$E \left[ \mathbf{R}_{i}^{-1/2} \left( \mathbf{y}_{i}^{o} - H_{i}(\mathbf{x}_{i}^{t}) \right) \left( \mathbf{y}_{i}^{o} - H_{i}(\mathbf{x}_{i}^{t}) \right)^{\mathrm{T}} \mathbf{R}_{i}^{-1/2} \right]$$

$$= \mathbf{R}_{i}^{-1/2} E \left[ \left( \mathbf{y}_{i}^{o} - H_{i}(\mathbf{x}_{i}^{t}) \right) \left( \mathbf{y}_{i}^{o} - H_{i}(\mathbf{x}_{i}^{t}) \right)^{\mathsf{T}} \right] \mathbf{R}_{i}^{-1/2}$$

$$=\mathbf{R}_{i}^{-1/2}\mathbf{R}_{i}\mathbf{R}_{i}^{-1/2}$$

$$7 = \mathbf{I}. \tag{A8}$$

- 8 In a perfect system, truth would be statistically indistinguishable from one of the
- 9 ensemble forecast states, but in a real system this is not guaranteed. Hence, we use an
- inflation factor to adjust the ensemble forecast states  $\mathbf{x}_{i,j}^{\mathrm{f}}$  to  $\mathbf{x}_{i}^{\mathrm{f}} + \sqrt{\lambda} \left( \mathbf{x}_{i,j}^{\mathrm{f}} \mathbf{x}_{i}^{\mathrm{f}} \right)$ ,
- 11  $(j=1,\dots,m)$ . Because the ensemble forecast states may be regarded as sample points of
- 12  $\mathbf{x}_{i}^{t}$  (Anderson, 2007), we have

13 
$$E\left[\mathbf{R}_{i}^{-1/2}\left(H_{i}(\mathbf{x}_{i}^{t})-H_{i}(\mathbf{x}_{i}^{f})\right)\left(H_{i}(\mathbf{x}_{i}^{t})-H_{i}(\mathbf{x}_{i}^{f})\right)^{\mathrm{T}}\mathbf{R}_{i}^{-1/2}\right]$$

$$= \frac{1}{m-1} \sum_{j=1}^{m} \left[ \mathbf{R}_{i}^{-1/2} \left( H_{i} (\mathbf{x}_{i}^{f} + \sqrt{\lambda} \left( \mathbf{x}_{i,j}^{f} - \mathbf{x}_{i}^{f} \right)) - H_{i} (\mathbf{x}_{i}^{f}) \right) \left( H_{i} (\mathbf{x}_{i}^{f} + \sqrt{\lambda} \left( \mathbf{x}_{i,j}^{f} - \mathbf{x}_{i}^{f} \right)) - H_{i} (\mathbf{x}_{i}^{f}) \right)^{\mathsf{T}} \mathbf{R}_{i}^{-1/2} \right]$$

$$\equiv \mathbf{C}_{i}(\lambda). \tag{A9}$$

Substituting Eqs (A5)-(A9) into Eq (A4), we have

17 
$$\mathbf{d}_{i}\mathbf{d}_{i}^{\mathrm{T}} = \mathbf{C}_{i}(\lambda) + \mathbf{I} + \mathbf{\Xi}. \tag{A10}$$

It follows that the second-order moment statistic of error  $\Xi$  can be expressed as

19 
$$\operatorname{Tr}\left[\mathbf{\Xi}\mathbf{\Xi}^{\mathrm{T}}\right] = \operatorname{Tr}\left[\left(\mathbf{d}_{i}\mathbf{d}_{i}^{\mathrm{T}} - \mathbf{C}_{i}(\lambda) - \mathbf{I}\right)\left(\mathbf{d}_{i}\mathbf{d}_{i}^{\mathrm{T}} - \mathbf{C}_{i}(\lambda) - \mathbf{I}\right)^{\mathrm{T}}\right]$$
20 
$$\equiv L_{i}(\lambda). \tag{A11}$$

22 Appendix B: Derivation of  $\dot{J}_{i/\mathbf{w}}$  and  $\ddot{J}_{i/\mathbf{w}}$ 

The first-order derivative of the objective function  $J_i(\mathbf{w})$  (Eq. (10)) is

$$\dot{J}_{i}(\mathbf{w}) = (m-1)\mathbf{w} - \sqrt{\hat{\lambda}_{i}} \left(\mathbf{X}_{i}^{f}\right)^{\mathrm{T}} \dot{\mathbf{H}}_{i|\mathbf{x}_{i}^{f} + \sqrt{\hat{\lambda}_{i}}\mathbf{X}_{i}^{f}\mathbf{w}}^{\mathrm{T}} \mathbf{R}_{i}^{-1} \left[\mathbf{y}_{i}^{\mathrm{o}} - H_{i}(\mathbf{x}_{i}^{f} + \sqrt{\hat{\lambda}_{i}}\mathbf{X}_{i}^{f}\mathbf{w})\right], \tag{B1}$$

3 where

13

$$\mathbf{\dot{H}}_{i|\mathbf{x}_{i}^{f}+\sqrt{\hat{\lambda}_{i}}\mathbf{X}_{i}^{f}\mathbf{w}} = \begin{pmatrix} \frac{\partial h_{1,i}}{\partial \mathbf{x}_{1,i}} & \cdots & \frac{\partial h_{1,i}}{\partial \mathbf{x}_{n,i}} \\ \vdots & \ddots & \vdots \\ \frac{\partial h_{p_{i},i}}{\partial \mathbf{x}_{1,i}} & \cdots & \frac{\partial h_{p_{i},i}}{\partial \mathbf{x}_{n,i}} \end{pmatrix}_{\mathbf{x}_{i}=\mathbf{x}_{i}^{f}+\sqrt{\hat{\lambda}_{i}}\mathbf{X}_{i}^{f}\mathbf{w}}$$
(B2)

- is the first-order derivative of  $H_i$  evaluated at  $\mathbf{x}_i^{\mathrm{f}} + \sqrt{\hat{\lambda}_i} \mathbf{X}_i^{\mathrm{f}} \mathbf{w}$ . Then, the second-order
- 6 derivative of  $J_i(\mathbf{w})$  is

$$\ddot{J}_{i}(\mathbf{w}) = (m-1)\mathbf{I} + \hat{\lambda}_{i} \left(\mathbf{X}_{i}^{f}\right)^{T} \dot{\mathbf{H}}_{i|\mathbf{x}_{i}^{f}}^{T} + \sqrt{\hat{\lambda}_{i}} \mathbf{X}_{i}^{f} \mathbf{w} \mathbf{R}_{i}^{-1} \dot{\mathbf{H}}_{i|\mathbf{x}_{i}^{f}} + \sqrt{\hat{\lambda}_{i}} \mathbf{X}_{i}^{f} \mathbf{w} \mathbf{X}_{i}^{f} - \hat{\lambda}_{i} \mathbf{A},$$
(B3)

8 where **A** is an  $m \times m$  matrix with the (k, l) entry

9 
$$\left( (\mathbf{x}_{i,k}^{\mathrm{f}} - \mathbf{x}_{i}^{\mathrm{f}})^{\mathrm{T}} \otimes \ddot{\mathbf{H}}_{i|\mathbf{x}_{i}^{\mathrm{f}} + \mathbf{X}_{i}^{\mathrm{f}} \mathbf{w}} \otimes (\mathbf{x}_{i,l}^{\mathrm{f}} - \mathbf{x}_{i}^{\mathrm{f}}) \right)^{\mathrm{T}} \mathbf{R}_{i}^{-1} \left[ \mathbf{y}_{i}^{\mathrm{o}} - H_{i} (\mathbf{x}_{i}^{\mathrm{f}} + \sqrt{\hat{\lambda}_{i}} \mathbf{X}_{i}^{\mathrm{f}} \mathbf{w}) \right].$$
(B4)

- 10 The notation "⊗" denotes an outer product operator of the block matrix defined in Eq.
- 11 (23).  $\ddot{\mathbf{H}}_{i|\mathbf{x}_{i}^{\mathrm{f}}+\sqrt{\hat{\lambda}_{i}}\mathbf{X}_{i}^{\mathrm{f}}\mathbf{w}}$  is the second-order derivative of  $H_{i}$  at  $\mathbf{x}_{i}^{\mathrm{f}}+\sqrt{\hat{\lambda}_{i}}\mathbf{X}_{i}^{\mathrm{f}}\mathbf{w}$ , that is,

$$\mathbf{12} \qquad \mathbf{\ddot{H}}_{i|\mathbf{x}_{i}^{f}} + \sqrt{\hat{\lambda}_{i}} \mathbf{x}_{i}^{f} \mathbf{w}} \equiv \begin{pmatrix} \ddot{\mathbf{H}}_{1,i|\mathbf{x}_{i}^{f}} + \sqrt{\hat{\lambda}_{i}} \mathbf{x}_{i}^{f} \mathbf{w} \\ \vdots \\ \ddot{\mathbf{H}}_{p_{i},i|\mathbf{x}_{i}^{f}} + \sqrt{\hat{\lambda}_{i}} \mathbf{x}_{i}^{f} \mathbf{w} \end{pmatrix}, \quad \ddot{\mathbf{H}}_{k,i|\mathbf{x}_{i}^{f}} + \sqrt{\hat{\lambda}_{i}} \mathbf{x}_{i}^{f} \mathbf{w}} \equiv \begin{pmatrix} \frac{\partial^{2} h_{k,i}}{\partial \mathbf{x}_{1,i}} & \cdots & \frac{\partial^{2} h_{k,i}}{\partial \mathbf{x}_{1,i}} \\ \vdots & \ddots & \vdots \\ \frac{\partial^{2} h_{k,i}}{\partial \mathbf{x}_{n,i}} & \cdots & \frac{\partial^{2} h_{k,i}}{\partial \mathbf{x}_{n,i}} \end{pmatrix}_{\mathbf{x}_{i} = \mathbf{x}_{i}^{f} + \sqrt{\hat{\lambda}_{i}}} \mathbf{x}_{i}^{f} \mathbf{w}}$$

$$, k = 1, \dots, p_{i}. \quad (\mathbf{B5})$$

14 Appendix C: Details of the first-order approximation method in Sect. 2.2.1

Suppose  $H_i$  can be approximated by its first-order Taylor expansion at  $\mathbf{x}_i^{\mathbf{f}}$ ,

16 
$$H_{i}(\mathbf{x}_{i}^{f} + \sqrt{\lambda} \left(\mathbf{x}_{i,j}^{f} - \mathbf{x}_{i}^{f}\right)) \approx H_{i}(\mathbf{x}_{i}^{f}) + \dot{\mathbf{H}}_{i|\mathbf{x}_{i}^{f}} \sqrt{\lambda} \left(\mathbf{x}_{i,j}^{f} - \mathbf{x}_{i}^{f}\right). \tag{C1}$$

17 The term  $C_i(\lambda)$  in Eq. (6) can be simplified to

$$\mathbf{1} \qquad \mathbf{C}_{i}(\lambda) \equiv \frac{1}{m-1} \sum_{i=1}^{m} \left[ \mathbf{R}_{i}^{-1/2} \left( H_{i}(\mathbf{x}_{i}^{\mathrm{f}} + \sqrt{\lambda} \left( \mathbf{x}_{i,j}^{\mathrm{f}} - \mathbf{x}_{i}^{\mathrm{f}} \right) \right) - H_{i}(\mathbf{x}_{i}^{\mathrm{f}}) \right) \left( H_{i}(\mathbf{x}_{i}^{\mathrm{f}} + \sqrt{\lambda} \left( \mathbf{x}_{i,j}^{\mathrm{f}} - \mathbf{x}_{i}^{\mathrm{f}} \right) \right) - H_{i}(\mathbf{x}_{i}^{\mathrm{f}}) \right)^{\mathrm{T}} \mathbf{R}_{i}^{-1/2} \right]$$

$$= \frac{1}{m-1} \sum_{j=1}^{m} \left[ \mathbf{R}_{i}^{-1/2} \left( \dot{\mathbf{H}}_{i|\mathbf{x}_{i}^{f}} \sqrt{\lambda} \left( \mathbf{x}_{i,j}^{f} - \mathbf{x}_{i}^{f} \right) \right) \left( \dot{\mathbf{H}}_{i|\mathbf{x}_{i}^{f}} \sqrt{\lambda} \left( \mathbf{x}_{i,j}^{f} - \mathbf{x}_{i}^{f} \right) \right)^{\mathrm{T}} \mathbf{R}_{i}^{-1/2} \right]$$

$$\mathbf{3} \qquad \qquad = \lambda \mathbf{R}_{i}^{-1/2} \dot{\mathbf{H}}_{i|\mathbf{x}_{i}^{\mathrm{f}}} \frac{1}{m-1} \sum_{i=1}^{m} \left[ \left( \mathbf{x}_{i,j}^{\mathrm{f}} - \mathbf{x}_{i}^{\mathrm{f}} \right) \left( \mathbf{x}_{i,j}^{\mathrm{f}} - \mathbf{x}_{i}^{\mathrm{f}} \right)^{\mathrm{T}} \right] \dot{\mathbf{H}}_{i|\mathbf{x}_{i}^{\mathrm{f}}}^{\mathrm{T}} \mathbf{R}_{i}^{-1/2}$$

$$4 = \lambda \mathbf{R}_{i}^{-1/2} \dot{\mathbf{H}}_{i|\mathbf{x}_{i}^{f}} \hat{\mathbf{P}}_{i} \dot{\mathbf{H}}_{i|\mathbf{x}_{i}^{f}}^{T} \mathbf{R}_{i}^{-1/2}.$$

It follows that the objective function  $L_i(\lambda)$  of Eq. (5) can be simplified to

$$L_{1,i}(\lambda) = \operatorname{Tr}\left[\left(\mathbf{d}_{i}\mathbf{d}_{i}^{\mathrm{T}} - \lambda \mathbf{R}_{i}^{-1/2}\dot{\mathbf{H}}_{i|\mathbf{x}_{i}^{\mathrm{f}}}\hat{\mathbf{P}}_{i}\dot{\mathbf{H}}_{i|\mathbf{x}_{i}^{\mathrm{f}}}^{\mathrm{T}}\mathbf{R}_{i}^{-1/2} - \mathbf{I}\right)\left(\mathbf{d}_{i}\mathbf{d}_{i}^{\mathrm{T}} - \lambda \mathbf{R}_{i}^{-1/2}\dot{\mathbf{H}}_{i|\mathbf{x}_{i}^{\mathrm{f}}}\hat{\mathbf{P}}_{i}\dot{\mathbf{H}}_{i|\mathbf{x}_{i}^{\mathrm{f}}}^{\mathrm{T}}\mathbf{R}_{i}^{-1/2} - \mathbf{I}\right)^{\mathrm{T}}\right]. \tag{C2}$$

- 7 Because  $L_{1,i}(\lambda)$  is a quadratic function of  $\lambda$  with positive quadratic coefficients, the
- 8 inflation factor can be easily expressed as

9 
$$\hat{\lambda}_{i} = \frac{\operatorname{Tr}\left[\mathbf{R}_{i}^{-1/2}\dot{\mathbf{H}}_{i|\mathbf{x}_{i}^{f}}\hat{\mathbf{P}}_{i}\dot{\mathbf{H}}_{i|\mathbf{x}_{i}^{f}}^{T}\mathbf{R}_{i}^{-1/2}\left(\mathbf{d}_{i}\mathbf{d}_{i}^{T}-\mathbf{I}\right)^{T}\right]}{\operatorname{Tr}\left[\mathbf{R}_{i}^{-1/2}\dot{\mathbf{H}}_{i|\mathbf{x}_{i}^{f}}\hat{\mathbf{P}}_{i}\dot{\mathbf{H}}_{i|\mathbf{x}_{i}^{f}}^{T}\mathbf{R}_{i}^{-1}\dot{\mathbf{H}}_{i|\mathbf{x}_{i}^{f}}\hat{\mathbf{P}}_{i}\dot{\mathbf{H}}_{i|\mathbf{x}_{i}^{f}}^{T}\mathbf{R}_{i}^{-1/2}\right]}.$$
(C3)

10 Similarly,

11 
$$H_i(\mathbf{x}_i^f + \sqrt{\hat{\lambda}_i} \mathbf{X}_i^f \mathbf{w}) \approx H_i(\mathbf{x}_i^f) + \sqrt{\hat{\lambda}_i} \dot{\mathbf{H}}_{i|\mathbf{x}_i^f} \mathbf{X}_i^f \mathbf{w}$$
. (C4)

Substituting (C3) into Eq (8), we can simplify the objective function  $J_i(\mathbf{w})$  to

13 
$$J_{1,i}(\mathbf{w}) = \frac{1}{2}(m-1)\mathbf{w}^{\mathrm{T}}\mathbf{w} + \frac{1}{2}\left[\mathbf{y}_{i}^{\mathrm{o}} - H_{i}(\mathbf{x}_{i}^{\mathrm{f}}) - \sqrt{\hat{\lambda}_{i}}\dot{\mathbf{H}}_{i|\mathbf{x}_{i}^{\mathrm{f}}}\mathbf{X}_{i}^{\mathrm{f}}\mathbf{w}\right]^{\mathrm{T}}\mathbf{R}_{i}^{-1}\left[\mathbf{y}_{i}^{\mathrm{o}} - H_{i}(\mathbf{x}_{i}^{\mathrm{f}}) - \sqrt{\hat{\lambda}_{i}}\dot{\mathbf{H}}_{i|\mathbf{x}_{i}^{\mathrm{f}}}\mathbf{X}_{i}^{\mathrm{f}}\mathbf{w}\right]. (C5)$$

The first-order derivative of  $J_{1,i}(\mathbf{w})$  is

$$\dot{\boldsymbol{J}}_{1,i}(\mathbf{w}) = (m-1)\mathbf{w} - \left(\sqrt{\hat{\lambda}_i}\dot{\mathbf{H}}_{i|\mathbf{x}_i^f}\mathbf{X}_i^f\right)^{\mathrm{T}}\mathbf{R}_i^{-1}\left[\mathbf{y}_i^{\mathrm{o}} - \boldsymbol{H}_i(\mathbf{x}_i^{\mathrm{f}}) - \sqrt{\hat{\lambda}_i}\dot{\mathbf{H}}_{i|\mathbf{x}_i^f}\mathbf{X}_i^{\mathrm{f}}\mathbf{w}\right]$$

$$= (m-1)\mathbf{w} - \sqrt{\hat{\lambda}_i} (\mathbf{X}_i^{\mathrm{f}})^{\mathrm{T}} \dot{\mathbf{H}}_{i|\mathbf{x}_i^{\mathrm{f}}}^{\mathrm{T}} \mathbf{R}_i^{-1} \left[ \mathbf{y}_i^{\mathrm{o}} - H_i(\mathbf{x}_i^{\mathrm{f}}) - \sqrt{\hat{\lambda}_i} \dot{\mathbf{H}}_{i|\mathbf{x}_i^{\mathrm{f}}} \mathbf{X}_i^{\mathrm{f}} \mathbf{w} \right].$$
(C6)

17 Setting Eq (C6) to zero and solving it leads to

18 
$$\mathbf{w}_{i}^{a} = \left( (m-1)\mathbf{I} + \hat{\lambda}\mathbf{X}_{i}^{fT}\dot{\mathbf{H}}_{i|\mathbf{x}_{i}^{f}}^{T}\mathbf{R}_{i}^{-1}\dot{\mathbf{H}}_{i|\mathbf{x}_{i}^{f}}\mathbf{X}_{i}^{f} \right)^{-1} \sqrt{\hat{\lambda}_{i}}\mathbf{X}_{i}^{fT}\dot{\mathbf{H}}_{i|\mathbf{x}_{i}^{f}}^{T}\mathbf{R}_{i}^{-1} \left( \mathbf{y}_{i}^{o} - H_{i}(\mathbf{x}_{i}^{f}) \right). \quad (C7)$$

19 Lastly, the second-order derivative of  $J_{1,i}(\mathbf{w})$  is

$$\mathbf{J}_{1,i}(\mathbf{w}) = (m-1)\mathbf{I} + \hat{\lambda}_i \mathbf{X}_i^{\mathrm{fT}} \dot{\mathbf{H}}_{i|\mathbf{x}_i^{\mathrm{f}}}^{\mathrm{T}} \mathbf{R}_i^{-1} \dot{\mathbf{H}}_{i|\mathbf{x}_i^{\mathrm{f}}} \mathbf{X}_i^{\mathrm{f}}.$$
(C8)

3 Appendix D: Details of the second-order approximation method in Sect. 2.2.2

Suppose  $H_i$  can be approximated by its second-order Taylor expansion at  $\mathbf{x}_i^f$ ,

$$5 \qquad H_{i}(\mathbf{x}_{i}^{\mathrm{f}} + \sqrt{\lambda} \left(\mathbf{x}_{i,j}^{\mathrm{f}} - \mathbf{x}_{i}^{\mathrm{f}}\right)) \approx H_{i}(\mathbf{x}_{i}^{\mathrm{f}}) + \dot{\mathbf{H}}_{i|\mathbf{x}_{i}^{\mathrm{f}}} \sqrt{\lambda} \left(\mathbf{x}_{i,j}^{\mathrm{f}} - \mathbf{x}_{i}^{\mathrm{f}}\right) + \frac{1}{2} \lambda \left(\left(\mathbf{x}_{i,j}^{\mathrm{f}} - \mathbf{x}_{i}^{\mathrm{f}}\right)^{\mathrm{T}} \otimes \ddot{\mathbf{H}}_{i|\mathbf{x}_{i}^{\mathrm{f}}} \otimes \left(\mathbf{x}_{i,j}^{\mathrm{f}} - \mathbf{x}_{i}^{\mathrm{f}}\right)\right), (D1)$$

- The notation " $\otimes$ " is defined as in Eq. (23). The term  $\mathbf{C}_i(\lambda)$  in Eq. (7) can be
- 7 simplified to

2

$$\mathbf{C}_{i}(\lambda) \equiv \frac{1}{m-1} \sum_{i=1}^{m} \left[ \mathbf{R}_{i}^{-1/2} \left( H_{i}(\mathbf{x}_{i}^{f} + \sqrt{\lambda} \left( \mathbf{x}_{i,j}^{f} - \mathbf{x}_{i}^{f} \right)) - H_{i}(\mathbf{x}_{i}^{f}) \right) \left( H_{i}(\mathbf{x}_{i}^{f} + \sqrt{\lambda} \left( \mathbf{x}_{i,j}^{f} - \mathbf{x}_{i}^{f} \right)) - H_{i}(\mathbf{x}_{i}^{f}) \right)^{\mathsf{T}} \mathbf{R}_{i}^{-1/2} \right]$$

$$= \frac{1}{m-1} \sum_{i=1}^{m} \left[ \mathbf{R}_{i}^{-1/2} \left( \dot{\mathbf{H}}_{i|\mathbf{x}_{i}^{f}} \sqrt{\lambda} \left( \mathbf{x}_{i,j}^{f} - \mathbf{x}_{i}^{f} \right) + \frac{1}{2} \lambda \left( \left( \mathbf{x}_{i,j}^{f} - \mathbf{x}_{i}^{f} \right)^{T} \otimes \ddot{\mathbf{H}}_{i|\mathbf{x}_{i}^{f}} \otimes \left( \mathbf{x}_{i,j}^{f} - \mathbf{x}_{i}^{f} \right) \right) \right)$$

$$10 \qquad \left[ \dot{\mathbf{H}}_{i|\mathbf{x}_{i}^{\mathrm{f}}} \sqrt{\lambda} \left( \mathbf{x}_{i,j}^{\mathrm{f}} - \mathbf{x}_{i}^{\mathrm{f}} \right) + \frac{1}{2} \lambda \left( \left( \mathbf{x}_{i,j}^{\mathrm{f}} - \mathbf{x}_{i}^{\mathrm{f}} \right)^{\mathrm{T}} \otimes \ddot{\mathbf{H}}_{i|\mathbf{x}_{i}^{\mathrm{f}}} \otimes \left( \mathbf{x}_{i,j}^{\mathrm{f}} - \mathbf{x}_{i}^{\mathrm{f}} \right) \right) \right]^{\mathrm{T}} \mathbf{R}_{i}^{-1/2}$$

$$= \lambda \mathbf{R}_{i}^{-1/2} \dot{\mathbf{H}}_{i|\mathbf{x}_{i}^{\mathrm{f}}} \frac{1}{m-1} \sum_{j=1}^{m} \left[ \left( \mathbf{x}_{i,j}^{\mathrm{f}} - \mathbf{x}_{i}^{\mathrm{f}} \right) \left( \mathbf{x}_{i,j}^{\mathrm{f}} - \mathbf{x}_{i}^{\mathrm{f}} \right)^{\mathrm{T}} \right] \dot{\mathbf{H}}_{i|\mathbf{x}_{i}^{\mathrm{f}}}^{\mathrm{T}} \mathbf{R}_{i}^{-1/2}$$

$$+\frac{\lambda^{3/2}}{2(m-1)}\sum_{i=1}^{m}\left[\mathbf{R}_{i}^{-1/2}\dot{\mathbf{H}}_{i|\mathbf{x}_{i}^{f}}\left(\mathbf{x}_{i,j}^{f}-\mathbf{x}_{i}^{f}\right)\left(\left(\mathbf{x}_{i,j}^{f}-\mathbf{x}_{i}^{f}\right)^{T}\otimes\ddot{\mathbf{H}}_{i|\mathbf{x}_{i}^{f}}\otimes\left(\mathbf{x}_{i,j}^{f}-\mathbf{x}_{i}^{f}\right)\right)^{T}\mathbf{R}_{i}^{-1/2}\right]$$

$$+ \frac{\lambda^{3/2}}{2(m-1)} \sum_{i=1}^{m} \left[ \mathbf{R}_{i}^{-1/2} \left( \left( \mathbf{x}_{i,j}^{f} - \mathbf{x}_{i}^{f} \right)^{T} \otimes \ddot{\mathbf{H}}_{i|\mathbf{x}_{i}^{f}} \otimes \left( \mathbf{x}_{i,j}^{f} - \mathbf{x}_{i}^{f} \right) \right) \left( \mathbf{x}_{i,j}^{f} - \mathbf{x}_{i}^{f} \right)^{T} \dot{\mathbf{H}}_{i|\mathbf{x}_{i}^{f}}^{T} \mathbf{R}_{i}^{-1/2} \right]$$

$$+\frac{\lambda^{2}}{4(m-1)}\sum_{i=1}^{m}\left[\mathbf{R}_{i}^{-1/2}\left(\left(\mathbf{x}_{i,j}^{\mathrm{f}}-\mathbf{x}_{i}^{\mathrm{f}}\right)^{\mathrm{T}}\otimes\ddot{\mathbf{H}}_{i|\mathbf{x}_{i}^{\mathrm{f}}}\otimes\left(\mathbf{x}_{i,j}^{\mathrm{f}}-\mathbf{x}_{i}^{\mathrm{f}}\right)\right)\left(\left(\mathbf{x}_{i,j}^{\mathrm{f}}-\mathbf{x}_{i}^{\mathrm{f}}\right)^{\mathrm{T}}\otimes\ddot{\mathbf{H}}_{i|\mathbf{x}_{i}^{\mathrm{f}}}\otimes\left(\mathbf{x}_{i,j}^{\mathrm{f}}-\mathbf{x}_{i}^{\mathrm{f}}\right)\right)^{\mathrm{T}}\mathbf{R}_{i}^{-1/2}\right]$$

15 
$$= \lambda \mathbf{R}_{i}^{-1/2} \dot{\mathbf{H}}_{i|\mathbf{x}_{i}^{f}} \hat{\mathbf{P}}_{i} \dot{\mathbf{H}}_{i|\mathbf{x}_{i}^{f}}^{T} \mathbf{R}_{i}^{-1/2} - \lambda^{3/2} \mathbf{C}_{1,i} - \lambda^{3/2} \mathbf{C}_{1,i}^{T} - \lambda^{2} \mathbf{C}_{2,i}.$$
 (D2)

16 where

$$\mathbf{C}_{i,1} = \frac{1}{2(m-1)} \sum_{j=1}^{m} \left[ \mathbf{R}_{i}^{-1/2} \dot{\mathbf{H}}_{i|\mathbf{x}_{i}^{f}} \left( \mathbf{x}_{i,j}^{f} - \mathbf{x}_{i}^{f} \right) \left( \left( \mathbf{x}_{i,j}^{f} - \mathbf{x}_{i}^{f} \right)^{T} \otimes \dot{\mathbf{H}}_{i|\mathbf{x}_{i}^{f}} \otimes \left( \mathbf{x}_{i,j}^{f} - \mathbf{x}_{i}^{f} \right) \right)^{T} \mathbf{R}_{i}^{-1/2} \right], \quad (D3)$$

18 and

$$\mathbf{1} \qquad \mathbf{C}_{i,2} = \frac{1}{4(m-1)} \sum_{j=1}^{m} \left[ \mathbf{R}_{i}^{-1/2} \left( \left( \mathbf{x}_{i,j}^{f} - \mathbf{x}_{i}^{f} \right)^{T} \otimes \ddot{\mathbf{H}}_{i|\mathbf{x}_{i}^{f}} \otimes \left( \mathbf{x}_{i,j}^{f} - \mathbf{x}_{i}^{f} \right) \right) \left( \left( \mathbf{x}_{i,j}^{f} - \mathbf{x}_{i}^{f} \right)^{T} \otimes \ddot{\mathbf{H}}_{i|\mathbf{x}_{i}^{f}} \otimes \left( \mathbf{x}_{i,j}^{f} - \mathbf{x}_{i}^{f} \right) \right)^{T} \mathbf{R}_{i}^{-1/2} \right]$$
(D4)

- 2 are  $p_i \times p_i$  matrices, which are independent of  $\lambda$ .
- It follows that the objective function  $L_i(\lambda)$  of Eq. (5) can be expressed as

$$\boldsymbol{L}_{2,i}(\boldsymbol{\lambda}) = \operatorname{Tr} \left[ \left( \mathbf{d}_i \mathbf{d}_i^{\mathrm{T}} - \boldsymbol{\lambda} \mathbf{R}_i^{-1/2} \dot{\mathbf{H}}_{i|\mathbf{x}_i^{\mathrm{f}}} \hat{\mathbf{P}}_i \dot{\mathbf{H}}_{i|\mathbf{x}_i^{\mathrm{f}}}^{\mathrm{T}} \mathbf{R}_i^{-1/2} - \boldsymbol{\lambda}^{3/2} \mathbf{C}_{1,i} - \boldsymbol{\lambda}^{3/2} \mathbf{C}_{1,i}^{\mathrm{T}} - \boldsymbol{\lambda}^2 \mathbf{C}_{2,i} - \mathbf{I} \right) \right]$$

$$\cdot \left( \mathbf{d}_{i} \mathbf{d}_{i}^{\mathrm{T}} - \lambda \mathbf{R}_{i}^{-1/2} \dot{\mathbf{H}}_{i|\mathbf{x}_{i}^{\mathrm{f}}} \hat{\mathbf{P}}_{i} \dot{\mathbf{H}}_{i|\mathbf{x}_{i}^{\mathrm{f}}}^{\mathrm{T}} \mathbf{R}_{i}^{-1/2} - \lambda^{3/2} \mathbf{C}_{1,i} - \lambda^{3/2} \mathbf{C}_{1,i}^{\mathrm{T}} - \lambda^{2} \mathbf{C}_{2,i} - \mathbf{I} \right)^{\mathrm{T}} \right|,$$
 (D5)

- 6 which is a polynomial algebraic equation  $\lambda^{1/2}$ .
- 7 Similarly,

8 
$$H_{i}(\mathbf{x}_{i}^{f} + \sqrt{\hat{\lambda}_{i}} \mathbf{X}_{i}^{f} \mathbf{w}) \approx H_{i}(\mathbf{x}_{i}^{f}) + \dot{\mathbf{H}}_{i|\mathbf{x}_{i}^{f}} \sqrt{\hat{\lambda}_{i}} \mathbf{X}_{i}^{f} \mathbf{w} + \frac{1}{2} \left( \left( \sqrt{\hat{\lambda}_{i}} \mathbf{X}_{i}^{f} \mathbf{w} \right)^{T} \otimes \dot{\mathbf{H}}_{i|\mathbf{x}_{i}^{f}} \otimes \left( \sqrt{\hat{\lambda}_{i}} \mathbf{X}_{i}^{f} \mathbf{w} \right) \right). \quad (D6)$$

9 Substituting (D6) into Eq (10), we can simplify the objective function  $J_i(\mathbf{w})$  to

$$\mathbf{10} \qquad \boldsymbol{J}_{2,i}(\mathbf{w}) = \frac{1}{2} (m-1) \mathbf{w}^{\mathrm{T}} \mathbf{w} + \frac{1}{2} \left[ \mathbf{y}_{i}^{\mathrm{o}} - \boldsymbol{H}_{i}(\mathbf{x}_{i}^{\mathrm{f}}) - \sqrt{\hat{\lambda}_{i}} \dot{\mathbf{H}}_{i|\mathbf{x}_{i}^{\mathrm{f}}} \mathbf{X}_{i}^{\mathrm{f}} \mathbf{w} - \frac{\hat{\lambda}_{i}}{2} \left( (\mathbf{X}_{i}^{\mathrm{f}} \mathbf{w})^{\mathrm{T}} \otimes \ddot{\mathbf{H}}_{i|\mathbf{x}_{i}^{\mathrm{f}}} \otimes (\mathbf{X}_{i}^{\mathrm{f}} \mathbf{w}) \right) \right]^{\mathrm{T}}$$

11 
$$\mathbf{R}_{i}^{-1} \left[ \mathbf{y}_{i}^{o} - H_{i}(\mathbf{x}_{i}^{f}) - \sqrt{\hat{\lambda}_{i}} \dot{\mathbf{H}}_{i|\mathbf{x}_{i}^{f}} \mathbf{X}_{i}^{f} \mathbf{w} - \frac{\hat{\lambda}_{i}}{2} \left( (\mathbf{X}_{i}^{f} \mathbf{w})^{T} \otimes \ddot{\mathbf{H}}_{i|\mathbf{x}_{i}^{f}} \otimes (\mathbf{X}_{i}^{f} \mathbf{w}) \right) \right]. \tag{D7}$$

12 The first-order derivative of  $J_{2,i}(\mathbf{w})$  is

13 
$$\dot{J}_{2,i}(\mathbf{w}) = (m-1)\mathbf{w} - \left[\sqrt{\hat{\lambda}_i} \dot{\mathbf{H}}_{i|\mathbf{x}_i^f} \mathbf{X}_i^f + \hat{\lambda}_i \mathbf{B}_1\right]^T$$

$$\mathbf{R}_{i}^{-1} \left[ \mathbf{y}_{i}^{o} - H_{i}(\mathbf{x}_{i}^{f}) - \sqrt{\hat{\lambda}_{i}} \dot{\mathbf{H}}_{i|\mathbf{x}_{i}^{f}} \mathbf{X}_{i}^{f} \mathbf{w} - \frac{\hat{\lambda}_{i}}{2} \left( (\mathbf{X}_{i}^{f} \mathbf{w})^{T} \otimes \ddot{\mathbf{H}}_{i|\mathbf{x}_{i}^{f}} \otimes (\mathbf{X}_{i}^{f} \mathbf{w}) \right) \right], \tag{D8}$$

- where  $\mathbf{B}_1$  is a  $p_i \times m$  matrix with the (k, l) entry  $\mathbf{X}_{i,l}^{\mathbf{f}} \ddot{\mathbf{H}}_{i|\mathbf{x}_i^{\mathbf{f}},k} \mathbf{X}_i^{\mathbf{f}} \mathbf{w}$ .
- 16 The second-order derivative of  $J_{2,i}(\mathbf{w})$  is

17 
$$\ddot{\boldsymbol{J}}_{2,i}(\mathbf{w}) = (m-1)\mathbf{I} + \left[\sqrt{\hat{\lambda}_i}\dot{\mathbf{H}}_{i|\mathbf{x}_i^f}\mathbf{X}_i^f + \hat{\lambda}_i\mathbf{B}_1\right]^T\mathbf{R}_i^{-1}\left[\sqrt{\hat{\lambda}_i}\dot{\mathbf{H}}_{i|\mathbf{x}_i^f}\mathbf{X}_i^f + \hat{\lambda}_i\mathbf{B}_1\right] - \hat{\lambda}_i\mathbf{B}_2. \quad (D9)$$

where  $\mathbf{B}_2$  is an  $m \times m$  matrix with the (k,l) entry

$$\left[ \left( \mathbf{x}_{i,k}^{\mathrm{f}} - \mathbf{x}_{i}^{\mathrm{f}} \right)^{\mathrm{T}} \otimes \ddot{\mathbf{H}}_{i|\mathbf{x}_{i}^{\mathrm{f}}} \otimes \left( \mathbf{x}_{i,l}^{\mathrm{f}} - \mathbf{x}_{i}^{\mathrm{f}} \right) \right)^{\mathrm{T}} \mathbf{R}_{i}^{-1} \left[ \mathbf{y}_{i}^{\mathrm{o}} - H_{i}(\mathbf{x}_{i}^{\mathrm{f}}) - \sqrt{\hat{\lambda}_{i}} \dot{\mathbf{H}}_{i|\mathbf{x}_{i}^{\mathrm{f}}} \mathbf{X}_{i}^{\mathrm{f}} \mathbf{w} - \frac{\hat{\lambda}_{i}}{2} \left( \left( \mathbf{X}_{i}^{\mathrm{f}} \mathbf{w} \right)^{\mathrm{T}} \otimes \ddot{\mathbf{H}}_{i|\mathbf{x}_{i}^{\mathrm{f}}} \otimes \left( \mathbf{X}_{i}^{\mathrm{f}} \mathbf{w} \right) \right) \right]$$

### **Appendix E: Computational feasibility**

3

- We take the radiative transfer model (RTTOV) as an example of observation
- 5 operators in numerical weather prediction to discuss the computational feasibility of the
- 6 ETKF with second-order approximation assimilation method. Generally speaking, the
- 7 ensemble size m is from tens to hundreds, the dimension of observations (including
- 8 gauge observations and AMSU brightness temperature)  $p_i$  is hundreds of thousands,
- 9 and the dimension of state vector n is tens of millions. If the storage and the number of
- multiplications for computing any array are not in the dimension of  $n \times n$ ,  $n \times p_i$  or
- 11  $p_i \times p_i$ , the computation should be feasible.
- In our proposed ETKF with second-order approximation, the most expensive part
- is in computing the array

14 
$$\left(\mathbf{X}_{i}^{f}\mathbf{w}\right)^{T} \otimes \ddot{\mathbf{H}}_{i|\mathbf{x}_{i}^{f}} \otimes \left(\mathbf{X}_{i}^{f}\mathbf{w}\right) = \left\{\left(\mathbf{X}_{i}^{f}\mathbf{w}\right)^{T} \ddot{\mathbf{H}}_{i|\mathbf{x}_{i}^{f},1} \mathbf{X}_{i}^{f}\mathbf{w}, \dots, \left(\mathbf{X}_{i}^{f}\mathbf{w}\right)^{T} \ddot{\mathbf{H}}_{i|\mathbf{x}_{i}^{f},p_{i}} \mathbf{X}_{i}^{f}\mathbf{w}\right\}.$$
 (E1)

- 15 Therefore, we only discuss the problems related to the computation of
- 16  $\left(\mathbf{X}_{i}^{\mathrm{f}}\mathbf{w}\right)^{\mathrm{T}}\ddot{\mathbf{H}}_{i|\mathbf{x}^{\mathrm{f}}|k}\mathbf{X}_{i}^{\mathrm{f}}\mathbf{w}$ .

18 a. Storage problems

17

By the matrix multiplication rule,

$$(\mathbf{X}_{i}^{\mathrm{f}}\mathbf{w})^{\mathrm{T}}\ddot{\mathbf{H}}_{i|\mathbf{x}_{i}^{\mathrm{f}},k}\mathbf{X}_{i}^{\mathrm{f}}\mathbf{w} = \mathbf{w}^{\mathrm{T}}\left((\mathbf{X}_{i}^{\mathrm{f}})^{\mathrm{T}}\ddot{\mathbf{H}}_{i|\mathbf{x}_{i}^{\mathrm{f}},k}\mathbf{X}_{i}^{\mathrm{f}}\right)\mathbf{w},$$
 (E2)

21 where the matrix in the middle of the right hand-side of Eq. (E2)

$$\mathbf{1} \qquad (\mathbf{X}_{i}^{\mathrm{f}})^{\mathrm{T}} \ddot{\mathbf{H}}_{i|\mathbf{X}_{i}^{\mathrm{f}},k} \mathbf{X}_{i}^{\mathrm{f}} \tag{E3}$$

- 2 is of dimension  $m \times m$ , because subscript k runs from 1 to  $p_i$ , the size of the array in
- 3 Eq. (E1) is  $m \times m \times p_i$ . Therefore, there is no storage problem to save this array.

- 5 *b. The computational cost of* Eq. (E3)
- Usually, mn(m+n) times multiplication are required to compute a matrix such
- 7 as the one in Eq. (E3). However, in the case of the RTTOV observation operator,
- 8  $\ddot{\mathbf{H}}_{i|\mathbf{x}_{i}^{f},k}$  is a sparse matrix with a large number of zeros and the non-zero part has a
- 9 simple regular structure. This is because an MSU brightness temperature measurement
- on a grid point (denoted by  $y_i^o(k)$ ) is only related to the meteorological state variables
- on the transmission route. Suppose the meteorological model has 50 layers and 6 types
- of variables, the number of state variables on the transmission route of the MSU
- brightness temperature  $y_i^o(k)$  is approximately s=300. For the variables not on the
- transmission route, the corresponding entries in  $\ddot{\mathbf{H}}_{i|\mathbf{x}_i^t}(k)$  (Eq. (22)) are zero. Therefore,
- the computation of Eq. (E3) only requires ms(m+s)/2 times of multiplication.
- On the other hand, computing the first and second derivatives requires additional
- 17 number of operations, but it is manageable.

- 19 Acknowledgements This work was supported by the National Program on Key Basic
- 20 Research Project of China (Grant Nos. 2010CB951604 and 2010CB950703), the R&D
- 21 Special Fund for Nonprofit Industry (Meteorology, GYHY201206008), the Natural
- 22 Sciences and Engineering Research Council of Canada (NSERC), the Open Fund of

- 1 State Key Laboratory of Remote Sensing Science (Grant No. OFSLRSS201418), and
- the Fundamental Research Funds for the Central Universities (No. 2012LYB39).

2 References

- 3 Anderson, J.L. and Anderson, S. L.: A Monte Carlo implementation of the non-linear
- 4 filtering problem to produce ensemble assimilations and forecasts. Mon. Wea. Rev.
- 5 127, 2741-2758, 1999.
- 6 Anderson, J. L.: An adaptive covariance inflation error correction algorithm for
- 7 ensemble filters. Tellus 59A, 210-224, 2007.
- 8 Anderson, J. L.: Spatially and temporally varying adaptive covariance inflation for
- 9 ensemble filters. Tellus 61A, 72-83, 2009.
- Bishop, C. H. and Toth, Z.: Ensemble transformation and adaptive observations. J.
- 11 Atmos. Sci. 56, 1748-1765, 1999.
- Bishop, C. H., Etherton, J. and Majumdar, J.: Adaptive sampling with the ensemble
- transform Kalman filte. Part I: Theoretical aspects. Mon. Wea. Rev. 129, 420-436,
- 14 2001.
- Burgers, G., van Leeuwen, P. J. and Evensen, G.: Analysis scheme in the ensemble
- 16 Kalman Filter. Mon. Wea. Rev. 126, 1719-1724, 1998.
- 17 Butcher, J. C.: Numerical methods for ordinary differential equations. John Wiley &
- 18 Sons. ISBN 0471967580, 425pp, 2003.
- 19 Chen, Y., Oliver, D. S. and Zhang, D. X.: Data assimilation for nonlinear problems by
- 20 ensemble Kalman filter with reparameterization. J. Petrol. Science and
- 21 Engineering 66, 1-14, 2009.
- 22 Courtier, P., Thépaut, J. N. and Hollingsworth, A.: A strategy for operational

- implementation of 4D-Var, using an incremental approach. Q. J. Roy. Meteor. Soc.
- 2 120, 1367-1387, 1994.
- 3 Daescu, D. N., and Navon, I. M.: Efficiency of a POD-based reduced second-order
- 4 adjoint model in 4D-Var data assimilation. Int. J. Numer. Meth. Fluids 53,
- 5 985-1004, 2007.
- 6 Le Dimet, F. X., Navon, I. M. and Daescu, D. N.: Second-order information in data
- 7 assimilation. Mon. Wea. Rev. 130, 629-648, 2002.
- 8 Evensen, G.: Sequential data assimilation with a nonlinear quasi-geostrophic model
- 9 using Monte Carlo methods to forecast error statistics. J. Geophys. Res. 99,
- 10 10143-10162, 1994a.
- Evensen, G.: Inverse Methods and data assimilation in nonlinear ocean models.
- Physica D 77, 108-129, 1994b.
- Evensen, G.: Advanced data assimilation for strongly nonlinear dynamics. Mon. Wea.
- 14 Rev. 125, 1342-1354, 1997.
- 15 Flowerdew, J. and Bowler, N.: Improving the use of observations to calibrate ensemble
- spread. Q. J. Roy. Meteor. Soc. 137, 467-482, 2011.
- Hamill, T. M. and Whitaker, J. S.: Accounting for the error due to unresolved scales in
- ensemble data assimilation: a comparison of different approaches. Mon. Wea. Rev.
- 19 133, 3132-3147, 2005.
- Han, Y., van Delst, P., Liu, Q. H., Weng, F. Z, Yan, B. H., Treadon, R. and Derber, J.:
- 21 Community Radiative Transfer Model (CRTM) Version 1, NOAA NESDIS
- Technical Report 122pp, 2006.

- 1 Hunt, B. R., Kostelich, J. and Szunyogh, I.: Efficient data assimilation for
- 2 spatiotemporal chaos: A local ensemble transform Kalman filter. Physica D 230,
- 3 112-126, 2007.
- 4 Ide, K., Courtier, P., Michael, G. and Lorenc, A. C.: Unified notation for data
- 5 assimilation: operational, sequential and variational. J. Meteor. Soc. Japan 75,
- 6 181-189, 1997.
- 7 Lawson, W. G. and Hansen, J. A.: Implications of stochastic and deterministic filters as
- 8 ensemble-based data assimilation methods in varying regimes of error growth.
- 9 Mon. Wea. Rev. 132, 1966-1981, 2004.
- van Leeuwen, P. J.: Particle filtering in geophysical systems. Mon. Wea. Rev. 137,
- 11 4089–4114, 2009.
- Li, H., Kalnay, E. and Miyoshi, T.: Simultaneous estimation of covariance inflation and
- observation errors within an ensemble Kalman filter. Q. J. Roy. Meteor. Soc. 135,
- 14 523-533, 2009.
- Liang, X., Zheng, X. G., Zhang, S. P., Wu, G. C., Dai, Y. J. and Li, Y.: Maximum
- likelihood estimation of inflation factors on forecast error covariance matrix for
- ensemble Kalman filter assimilation. Q. J. Roy. Meteor. Soc. 138, 263-273, 2012.
- Liu, C., Xiao, Q. and Wang, B.: An ensemble-based four-dimensional variational data
- assimilation scheme. Part 1: Technical formulation and preliminary test. Mon. Wea.
- 20 Rev. 136, 3363-3373, 2008.
- Liou, K. N.: An Introduction to Atmospheric Radiation. Academic Press, 583pp, 2002.
- Lorenc, A. C.: The potential of the ensemble Kalman filter for NWP a comparison

- with 4D-Var. Q. J. Roy. Meteor. Soc. 129, 3183-3203, 2003.
- 2 Lorenz, E. N.: Predictability—a problem partly solved, paper presented at Proc.
- 3 Seminar on Predictability, ECMWF, Shinfield Park, Reading, Berkshire, U. K,
- 4 1996.
- 5 Lorenz, E. N. and Emanuel, K. A.: Optimal sites for supplementary weather
- observations: Simulation with a small model. J. Atmos. Sci. 55, 399-414, 1998.
- 7 McNally, A.: The direct assimilation of cloud-affected satellite infrared radiances in the
- 8 ECMWF 4D-Var. Q. J. Roy. Meteor. Soc. 135, 1214-1229, 2009.
- 9 Miller, R. N., Ghil, M. and Gauthiez, F.: Advanced data assimilation in strongly
- nonlinear dynamical systems. J. Atmos. Sci. 51(8), 1037-1056, 1994.
- 11 Miyoshi. T., Sato, Y. and Kadowaki, T.: Ensemble Kalman filter and 4D-Var
- inter-comparison with the Japanese operational global analysis and prediction
- system. Mon. Wea. Rev., 138, 2846-2866, 2010.
- 14 Miyoshi, T.: The Gaussian approach to adaptive covariance inflation and its
- implementation with the local ensemble transform Kalman filter. Mon. Wea. Rev.
- 16 139, 1519-1535, 2011.
- 17 Miyoshi, T. and Kunii, M.: The Local Ensemble Transform Kalman Filter with the
- Weather Research and Forecasting Model: Experiments with Real Observations.
- 19 Pure and Appl. Geophys., 169, 321-333, 2012.
- 20 Miyoshi, T., Kalnay, E. and Li, H.: Estimating and including observation error
- correlations in data assimilation. Inverse Probl. Sci. Eng. 21, 387-398, 2013.
- Oke, P. R., Sakov, P. and Schulz, E.: A comparison of shelf observation platforms for

- assimilation in an eddy-resolving ocean model. Dynam. Atmos. Oceans. 48,
- 2 121-142, 2009.
- 3 Palmer, T., Buizza, R., Hagedorn, R., Lawrence, A., Leutbecher, M. and Smith, L.:
- 4 Ensemble prediction: a pedagogical perspective. ECMWF Newsletter, 106, 10-17,
- 5 2006.
- 6 Parrish, D. F. and Deber, J. C.: The National meteorological center's spectral
- statistical-interpolation analysis system. Mon. Wea. Rev. 120, 1747-1763, 1992.
- 8 Reichle, R. H.: Data assimilation methods in the earth sciences. Adv. Water Resour. 31,
- 9 1411-1418, 2008.
- 10 Rawlins, F., Ballard, S. P., Bovis, K. J., Clayton, A. M., Li, D., Inverarity, G. W.,
- Lorenc, A. C. and Payne, T. J.: The Met Office global four-dimensional variational
- data assimilation scheme. Q. J. Roy. Meteor. Soc. 133, 347-362, 2007.
- Sakov, P. and Oke, P. R.: A deterministic formulation of the ensemble Kalman filter:
- an alternative to ensemble square root filters. Tellus 60A, 361-371, 2008.
- Saunders, R., Matricardi, M. and Brunel, P.: An improved fast radiative transfer model
- for assimilation of satellite radiance observations, Q. J. R. Meteor. Soc. 125,
- 17 1407-1425, 1999.
- Steward, J. L., I. M. Navon, M. Zupanski, and N. Karmitsa: Impact of Non-Smooth
- Observation Operators on Variational and Sequential Data Assimilation for a
- Limited-Area Shallow-Water Equation Model. Q. J. R. Meteor. Soc. 138, 323-339,
- 21 2012.
- 22 Stewart, L. M., Dance, S. and Nichols, N. K.: Data assimilation with correlated

- observation errors: experiments with a 1-D shallow water model. Tellus, 65A, 19546,
- 2 http://dx.doi.org/10.3402/tellusa.v65i0.19546, 2013.
- Wang, L. and Leblanc, A.: Second-order nonlinear least squares estimation. Annals of
- the Institute of Statistical Mathematics. 60, 883-900, 2008.
- 5 Wang, X. and Bishop, C. H.: A comparison of breeding and ensemble transform
- 6 Kalman filter ensemble forecast schemes. J. Atmos. Sci. 60: 1140-1158, 2003.
- 7 Wu, G. C., Zheng, X. G., Wang, L. Q., Zhang, S. P., Liang, X. and Li, Y.: A new
- 8 structure of error covariance matrices and their adaptive estimation in EnKF
- 9 assimilation, Q. J. Roy. Meteor. Soc. 139, 795-804, 2013.
- Yang, S. C., Kalnay, E. and Hunt, B.: Handling Nonlinearity in an Ensemble Kalman
- Filter: Experiments with the Three-Variable Lorenz Model. Mon. Wea. Rev. 140,
- 12 2628-2646, 2012.
- Zupanski, M.: Maximum likelihood ensemble filter: theoretical aspects. Mon. Wea.
- 14 Rev. 133, 1710–1726, 2005.

Table 1. The time-mean values of A-RMSE, F-RMSE, the ratio of F-RMSE over A-RMSE and objective function (second-order distance of the squared innovation statistic to its expectation) in the five ETKF methods for Lorenz-96 model with forcing parameter F=12 and parameter of observation operator  $\alpha=0.1$ . ETKF: Traditional ETKF in linear approximation (Eq. (12)) and optimization (Eq. (10)); TT: Tangent-linear approximation in both inflation (Eq (17)) and optimization (Eq. (20)); TN: Tangent-linear approximation in inflation (Eq (17)) and nonlinearity in optimization (Eq. (10)); SS: Second-order Taylor approximation in both inflation (Eq. (24)) and optimization (Eq. (27)); NN: Nonlinearity in both inflation (Eq. (5)) and optimization (Eq. (10)).

Scheme	ETKF	TT	TN	SS	NN
A-RMSE	2.74	2.50	2.25	2.29	2.08
F-RMSE	3.20	3.00	2.77	2.66	2.52
F-RMSE/ A-RMSE	1.17	1.20	1.23	1.16	1.21
L	49700074	17078480	8768825	9177962	2 8458902

Table 2. The time-mean values of F-RMSE, F-Spread and the ratio of F-RMSE over F-Spread in the four ETKF schemes for Lorenz-96 model with forcing parameter F=12 and parameter of observation operator  $\alpha = 0.1$ .

Scheme	ETKF	TT	TN	SS	NN
F-RMSE	3.20	3.00	2.77	2.66	2.52
F-Spread	1.06	1.45	1.46	1.48	1.45

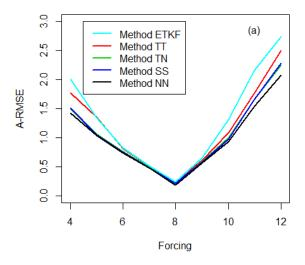
F-RMSE/F-Spread	3.02	2.07	1.90	1.80	1.74	
1 -KWISE/1 -Spread	3.02	2.07	1.70	1.00	1./ 4	

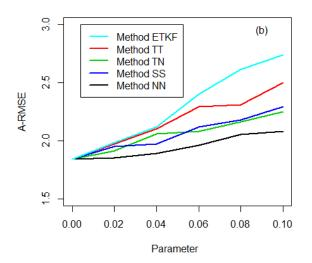
## Table 3. Similar to Table 2, but with F=8.

Scheme	ETKF	TT	TN	SS	NN
F-RMSE	0.30	0.29	0.26	0.27	0.23
F-Spread	0.20	0.22	0.21	0.22	0.21
F-RMSE/F-Spread	1.50	1.32	1.24	1.18	1.09

## Figure captions

- Fig. 1. (a) Time-mean values of the A-RMSE as a function of forcing F for different
- 4 assimilation methods on Lorenz-96 model and the observation operator (Eq. (32)) with
- parameter  $\alpha = 0.1$ . (b) Time-mean values of the A-RMSE as a function of parameter
- 6  $\alpha$  for different assimilation methods on Lorenz-96 model with F=12. ETKF:
- 7 Traditional ETKF in linear approximation (Eq. (12)) and optimization (Eq. (10))(cyan
- 8 line); TT: Tangent-linear approximation in both inflation (Eq (17)) and optimization
- 9 (Eq. (20)) (red line); TN: Tangent-linear approximation in inflation (Eq (17)) and
- 10 nonlinearity in optimization (Eq. (10)) (green line); SS: Second-order Taylor
- approximation in both inflation (Eq. (24)) and optimization (Eq. (27)) (blue line); NN:
- Nonlinearity in both inflation (Eq. (5)) and optimization (Eq. (10)) (black line) The
- ensemble size is 30.
- Fig. 2. The proportions of residual ratios of the first-order (solid line) and second-order
- 15 (dotted line) Taylor expansions over the nonlinear observation operator
- 16  $\mathbf{x}_{k,i}^{t} \exp\left\{0.1\mathbf{x}_{k,i}^{t}\right\}$  that fall outside the interval [-0.1, 0.1], as a function of forcing F.





2 Fig. 1. (a) Time-mean values of the A-RMSE as a function of forcing F for different assimilation methods on Lorenz-96 model and the observation operator (Eq. (32)) with 3 parameter  $\alpha = 0.1$ . (b) Time-mean values of the A-RMSE as a function of parameter 4 5  $\alpha$  for different assimilation methods on Lorenz-96 model with F=12. ETKF: Traditional ETKF in linear approximation (Eq. (12)) and optimization (Eq. (10))(cyan 6 line); TT: Tangent-linear approximation in both inflation (Eq (17)) and optimization 7 (Eq. (20)) (red line); TN: Tangent-linear approximation in inflation (Eq (17)) and 8 nonlinearity in optimization (Eq. (10)) (green line); SS: Second-order Taylor 9

- approximation in both inflation (Eq. (24)) and optimization (Eq. (27)) (blue line); NN:
- 2 Nonlinearity in both inflation (Eq. (5)) and optimization (Eq. (10)) (black line) The
- 3 ensemble size is 30.

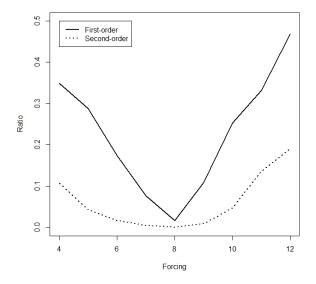


Fig. 2. The proportions of residual ratios of the first-order (solid line) and second-order

4 (dotted line) Taylor expansions over the nonlinear observation operator

 $\mathbf{x}_{k,i}^{t} \exp\{0.1\mathbf{x}_{k,i}^{t}\}$  that fall outside the interval [-0.1, 0.1], as a function of forcing F.